COMMUNITY-BASED MANAGEMENT OF ACUTE MALNUTRITION

MODULE SEVEN

Planning CMAM Services at the District Level

MODULE OVERVIEW

This module introduces participants to the issues and considerations in the design and planning of a community-based management of acute malnutrition (CMAM) service or programme. This module focuses on the different steps used to plan a CMAM service or programme. It aims to provide participants with the tools and conceptual frameworks for thinking though the planning stages according to the context. This includes thinking through who should be involved in planning; conducting a situation analysis to define the needs; exploring the operational and policy-level opportunities and constraints; assessing capacity to implement the programme; determining a service or programme design with overall goals, specific objectives and suitable indicators to measure programme impact and effectiveness; and translating these into an action plan.

Although budgeting is an important component of planning for CMAM services, this module does not provide specific guidance on budgeting for CMAM services. At this training guide's publication time, a CMAM costing tool was being designed and field-tested; it will be made available on the FANTA website when finalised (www.fanta-2.org).

Participants will work in groups of five or six for the majority of this module, grouped by country, province or district, with those of similar origins placed together. Ideally, each group should work on designing and planning CMAM services for its own area. If this is not possible or not appropriate, groups should select an appropriate context and geographical or administrative coverage area for which to design and plan CMAM services.

Participants will stay in the same working group for all the module's exercises. At the end of the session, participants will have developed an outline of a design and plan for CMAM in their respective areas.

Participants will practice using the concepts and frameworks in this module using a case study based on a real example or using their own district or a district in their country.

Participants should be asked in advance to bring relevant information for CMAM planning in their country, province or district, and to read **Handout 7.2 Case Study: Situation Analysis, Ghana** before the training session.

PLANNING CMAM SERVICES AT THE DISTRICT LEVEL

LI	EARNING OBJECTIVES	HANDOUTS AND EXERCISES			
1.	Describe Key Elements of CMAM and Prepare for the Planning Process	Handout 7.1 Key Elements of CMAM Framework			
2.		Handout 7.2 Case Study: Situation Analysis, Ghana			
	Situation Analysis and Conduct a Basic Situation Analysis	Handout 7.3 Assessing the Nutrition Situation			
	basic Situation Analysis	Handout 7.4 Mapping Matrices			
		Handout 7.5 Capacity Grid for CMAM at the District Level			
		Handout 7.6 SWOT Analysis for CMAM			
		Handout 7.7 Example Capacity Grids for Outpatient Care at the Health Facility Level and for CMAM at the National Level			
3.		Handout 7.1 Key Elements of CMAM Framework			
	CMAM	Handout 7.8 Using a Logical Framework for CMAM			
		Handout 7.9 Example Logical Framework for CMAM			
4.	Develop an Action Plan for CMAM	Handout 7.1 Key Elements of CMAM Framework			
		Handout 7.10 Calculating Estimated SAM Cases			
		Handout 7.11 Staff Needs, Roles and Responsibilities			
		Handout 7.12 Calculating Estimated RUTF Needs			
		Handout 7.13 Overview of Resources for CMAM			
		Handout 7.14 Matrix for Action Planning			
5.		Handout 7.15 Matrix for Transition Planning of CMAM			
	and Contingencies	Handout 7.16 Guidance for Contingency Planning for CMAM			
W	rap-Up and Module Evaluation				



MATERIALS

- Community-based Therapeutic Care (CTC): A Field Manual
- Handouts
- Copies of Handout 7.4 Mapping Matrices, Matrix 2 and Handout 7.6 SWOT Analysis for CMAM to distribute
- Flip charts
- Markers
- Masking tape

ADVANCE PREPARATION

- Room setup, materials
- Remind participants that they must bring information on the health, nutrition and undernutrition preventive and curative services in their district, as well as nutrition surveys and information on the context of their health system, how it works and whether it is centralised. Bring information sources in case participants do not bring theirs.
- Ask participants to read Handout 7.2 Case Study: Situation Analysis, Ghana



MODULE DURATION: 8 HOURS

Note: Depending on the needs of their audience(s), trainers may choose to skip or spend more or less time on certain learning objectives and activities. The module duration is an estimate of the time it takes to complete all the learning objectives and activities.

LEARNING OBJECTIVE I:

DESCRIBE KEY ELEMENTS OF CMAM AND PREPARE FOR THE PLANNING PROCESS



Become familiar with **Handout 7.1 Key Elements of CMAM Framework**.



BUZZ GROUP: KEY ELEMENTS OF CMAM. Refer participants to **Handout 7.1 Key Elements of CMAM Framework**. Ask them to look over the list with a partner and to quickly identify which key elements stand out as particularly relevant for their districts. Ask a few pairs to comment. Discuss briefly.



READING AND GROUP DISCUSSION: USING THE KEY ELEMENTS OF CMAM.

Refer participants to the **Handout 7.1 Key Elements of CMAM Framework**. Discuss the framework's many uses, such as capacity assessment, design, planning, evaluation, and review of integration. Explain that this module looks at the planning process through this framework wherever possible.



PARTICIPATORY LECTURE: OVERVIEW OF CMAM PLANNING PROCESS. Explain the key steps this module addresses in the CMAM planning process and write on a flip chart:

- 1. Situation analysis (to determine the needs), which consists of:
 - a. Assessing the nutrition situation
 - b. Mapping health and nutrition systems
 - c. Assessing the capacity for CMAM at a district or health facility level
 - d. Analysing strengths, weaknesses, opportunities and threats
- 2. Logical framework
- 3. Action plan (implementation plan)
- 4. Planning for special cases



BRAINSTORM: IDENTIFYING WHOM TO INVOLVE IN CMAM PLANNING.

Remind participants of the work they did in **Module 3: Community Outreach** to think through whom they need to involve in planning. Given the main areas of activity identified above, ask participants who they think should be involved. Possible answers could include:

- The team coordinating and supervising the intervention
- District health officials
- Health care providers
- Community members; social, political and religious leaders; traditional healers; traditional birth attendants; teachers; mothers, fathers and caregivers (such as grandmothers)
- Community groups, women's groups, farmers associations
- Nongovernmental organisations (NGOs) and community-based organisations (CBOs) working in health and nutrition interventions in the district

Note: Community leaders and members, and mothers/caregivers must be involved in the community outreach planning process to help planners gain a better understanding of causes of undernutrition, how the community views and treats undernutrition, and barriers to access and health service uptake.

LO.2

LEARNING OBJECTIVE 2:

IDENTIFY KEY COMPONENTS OF A SITUATION ANALYSIS AND CONDUCT A BASIC SITUATION ANALYSIS



Review Handout 7.2 Case Study: Situation Analysis, Ghana and become familiar with Handout 7.3 Assessing the Nutrition Situation, Handout 7.4 Mapping Matrices, Handout 7.5 Capacity Grid for CMAM at the District Level, Handout 7.6 SWOT Analysis for CMAM and Handout 7.7 Example Capacity Grids for Outpatient Care at the Health Facility Level and for CMAM at the National Level.



BRAINSTORM: COMPONENTS OF THE SITUATION ANALYSIS. Draw a grid with five columns. The column headings will reflect the five components of a situation analysis (below), but do not identify the column headings at this point:

- 1. Assessing the nutrition situation (including causal framework of undernutrition [UNICEF])
- 2. Mapping health and nutrition systems, initiatives and partners at the district and facility levels
- 3. Assessing the capacity for CMAM
- Conducting a strengths, weaknesses, opportunities and threats (SWOT) analysis for CMAM
- 5. Conclusion: Determining needs

Ask participants what information is needed to prepare to plan CMAM services. Provide a few examples to get the conversation started, if necessary. Examples could include prevalence of wasting in their district, how many outpatient care facilities are in the district, whether they provide services for severe acute malnutrition (SAM), etc. Write their responses in the appropriate column. Discuss and ask if participants can think of what the items in each column have in common. Write the intended name for each column and point out that these are the five key components of a situation analysis. Put the flip chart up on the wall to refer to as the Learning Objective progresses.



READING AND REVIEW: UNDERSTANDING NUTRITION SITUATION

ASSESSMENTS. Refer participants to **Handout 7.3 Assessing the Nutrition Situation** and ask them to read it quietly. Ask groups if they have any additions for Column 1 on the situation analysis grid produced earlier in this Learning Objective. Discuss why they would need that information and where they can find it. Write the following sources of information on the health and nutritional status of populations on the flip chart, and ask participants if they have any sources to add to the list:

- Demographic and Health Surveys (DHS), see www.measuredhs.com
- Multiple Indicator Cluster Surveys (MICS), see www.childinfo.org/mics.html
- UN Standing Committee on Nutrition, Nutrition Information in Crisis Situations (NICS), Nutrition Survey Results Database, see www.unsystem.org/SCN/Publications/ RNIS/rniscountry_database.html
- Complex Emergency database on the impact of complex emergences (CE-DAT), see www.cedat.be



WORKING GROUPS: PRACTICE ASSESSING A NUTRITION SITUATION. Divide

participants into working groups of five or six people by district or region and explain that they will remain in these groups for much of the module's duration. Ask groups to review the nutrition survey information that they have brought for their country/province/district and create a chart of key information on the flip chart. The chart should follow the format of the example chart below (trainer may post a blank example chart), but participants should feel free to add any additional information they think would be helpful.

LO.2

Ask one group to present its results in plenary, summarising the nutrition situation in its country, province or district, and pointing out any areas of concern or focus.

EXAMPLE NUTRITION SITUATION CHART

Source	Age Group	Date	Geographic Area	Crude Death	0 to 5 Death Rate	P	REVALENC (%)*:	CE		LOAD 6):	PREVAI	
				Rate (CDR)	(0-5DR) deaths	Wasting	Severe Wasting	Bilateral Pitting	MUAC	MUAC	Stunting	Under- weight
				deaths/ 10,000/ day	under five/ 10,000/ day	WFH < -2 z- score	WFH < -3 z- score	Oedema	< 125	< 110	HFA <-2 z-score	WFA < -2 z-score
DHS	0-59 mos	Sept 2006	Eastern Region	NA	NA	8.4	1.2	NA	NA	NA	35.3	22
MICS	0-59 mos	Aug 2007	Eastern Region	NA	NA	6.2	0.9	NA	NA	NA	36	25
District health office	0-36 mos	Dec 2007	District B, Sub-Region A, Eastern Region	NA	NA	6.0	0.8	NA	6.7	NA	37	23
MOH/ NGO nutrition survey X	6-59 mos	Dec 2007	District C, Sub-Region B, Eastern Region	NA	NA	5.8	0.6	NA	6	NA	30	20
MOH/ NGO nutrition survey Y	6-59 mos	Mar 2008	District C, Sub-Region B, Eastern Region	0.21	0.54	7.1	1.0	0.3	6.5	NA	34	. 24

^{*} Table should also provide global acute malnutrition (GAM) and SAM, if available. Specify if estimations of prevalence rates are based on the National Centre for Health Statistics (NCHS) reference population or World Health Organization (WHO) growth standards. Provide estimations of prevalence rates with 95 percent confidence intervals.



PARTICIPATORY LECTURE: MAPPING HEALTH AND NUTRITION SERVICES.

Explain to participants that it is important to know and map how the district health system is structured, what other services and initiatives exist and who is doing what, where and how. CMAM services should complement and link with existing programs. Provide examples:

- What are the health facilities' structures, catchment areas, staffing and health outreach systems?
- What health and nutrition services and initiatives are provided or ongoing?
- What formal and informal community-based systems exist? (Refer to Module Three: Community Outreach.)
- Is therapeutic feeding for the management of SAM in children available, and who is responsible for these programmes?
- Are NGOs, the government or other organisations (e.g., World Food Programme [WFP]) running supplementary feeding services or programmes for the management of moderate acute malnutrition (MAM) in children?
- Are services or programmes for the prevention of undernutrition in place?
- Are there any general ration or safety net programmes, and who is running these programmes?



WORKING GROUPS: PRACTICE MAPPING HEALTH AND NUTRITION

SERVICES. Refer participants, still in working groups, to **Handout 7.4 Mapping Matrices.** Explain that an important first step is to develop a spatial map of the district. Then ask participants to look over the mapping matrices. Discuss the information in each and why the matrix would be useful. Provide copies of **Matrix 2** for each working group to fill out, clarifying that the matrix is looking for information on health and nutrition services, programmes and community initiatives, and not necessarily CMAM. For each of the other matrices, ask the groups to develop a plan for how the information would be gathered. Ask one group to present their matrix to the other groups. Discuss in plenary.



PARTICIPATORY LECTURE: CAPACITY ASSESSMENTS. Explain to participants that an essential part of planning CMAM services, in both emergency and non-emergency contexts, is to assess the capacity of existing health systems to support CMAM. This helps planners to identify what they can build on. This includes:

- A thorough analysis of the **enabling environment**: Assessing the capacity of the Ministry of Health (MOH) and collaborating NGOs; identifying, creating or adapting national policies and guidelines that support CMAM services; reviewing the health surveillance and reporting systems in the district, region or country in which a programme is being planned; and determining financial resources to support the programme
- Access to services: Community outreach (e.g., community assessment, community mobilisation and training, community screening and referral systems), inpatient care, outpatient care, supplementary feeding, health system, staffing, integration in health services, links with other relevant services
- Access to CMAM supplies: Therapeutic food supplies (e.g., ready-to-use therapeutic food [RUTF], F75, F100, ReSoMal, combined mineral and vitamin mix [CMV]), medicines, equipment (e.g., scales, height boards, mid-upper arm circumference [MUAC] tapes), monitoring and reporting tools

- Quality of CMAM services
- Competencies/training



WORKING GROUPS: PRACTICE CAPACITY ASSESSMENT FOR CMAM. Refer participants to Handout 7.5 Capacity Grid for CMAM at the District Level and to the grids in Handout 7.7 Example Capacity Grids for Outpatient Care at the Health Facility Level and for CMAM at the National Level. Discuss the grids and in what situations they would be most useful. Ask groups to reflect on the Elements to Address column and fill in the other columns: Who Currently, How Currently, MOH Capacity to Do This, Gaps, Solutions and Priority. Ask one group to share results.

Note: Facilitators and other resource people should support the working groups as they assess their MOH capacity for CMAM.



GROUP DISCUSSION: GHANA CASE STUDY SWOT ANALYSIS. Remind participants of **Handout 7.2 Case Study: Situation Analysis, Ghana**, which they were to have read before beginning this module. Ask if there are any questions. If so, discuss. Ask if any participants are familiar with SWOT analyses. Explain that the analysis is important in programme planning to explore strengths, weaknesses, opportunities and threats in areas such as programme quality, capacity, human resources development and anything else pertinent to the introduction of CMAM services. Note that this is best done in a session with stakeholders involved in nutrition programming.





WORKING GROUPS: PRACTICE A SWOT ANALYSIS. Ask participants to return to their working groups. Distribute copies of **Handout 7.6 SWOT Analysis for CMAM**. Ask participants to fill in the SWOT table and to think of strengths, weaknesses, opportunities and threats in terms of introducing, implementing, strengthening and expanding CMAM in their area. In plenary, ask one group to share the strengths in their district, while other groups will present weaknesses, opportunities and threats, respectively.



WORKING GROUPS: PRACTICE DETERMINING NEEDS BASED ON THE SITUATION ANALYSIS. Still in working groups, ask participants to discuss their overall findings and determine the needs for an intervention based on the analysis of the situation. Working groups should specify the target population, geographic coverage and timeframe.

LO.2

LO_{.3}

LEARNING OBJECTIVE 3: DEVELOP A LOGICAL FRAMEWORK FOR CMAM



Review **Handout 7.1 Key Elements of CMAM Framework** and become familiar with **Handout 7.8 Using a Logical Framework for CMAM** and **Handout 7.9 Example Logical Framework for CMAM**.



WORKING GROUPS:TRANSLATE NEEDS INTO A GOAL AND OBJECTIVES OF THE PROPOSED INTERVENTION. Ask participants to draft the goal and objectives of the proposed intervention based on the identified needs, including target population, geographical area and timeframe. Ask groups to discuss the type and strategy of CMAM needed in their area. Groups should determine whether the services should be short-term emergency, emergency with a view to longer-term service delivery or non-emergency service delivery. In addition, groups should discuss whether the services will be operated by an NGO or by the MOH and whether the service should be integrated into health services or should be stand-alone. Groups should reach a consensus and report back in plenary.



PARTICIPATORY LECTURE: LOGICAL FRAMEWORK FOR CMAM. Draw a grid on a flip chart and fill in the column headings as they appear in **Handout 7.9 Example Logical Framework for CMAM.** Explain that a logical framework is a simplified design and planning tool that will help to identify goals, objectives, outcomes, outputs/ activities and inputs for planned CMAM services. Fill in the row headings as they appear in **Handout 7.9** while explaining how each main component (goal, service objective, outcome, output/activity) differs from the others. Use **Handout 7.8 Using a Logical Framework for CMAM, Sections A and B** as a quide.

Refer participants to **Handout 7.9** and ask them to read it quietly. In plenary:

- Ask if anyone can explain the difference between a "goal" and an "objective," then between an "objective" and an "outcome," and, finally, between an "outcome" and an "output/activity" and an "input." Suggest that they refer to **Handout 7.8** to help articulate their answers, if necessary.
- Referring to the Outputs/Activities section, ask participants if they recognise the five headings (desired outcomes) under which outputs/activities appear. These are the five domains in the Key Elements of CMAM Framework, as listed in **Handout 7.1**.
- Ask why "assumptions" is an important category of information. What if no assumptions were made? What impact could this have on measuring results once the service or programme is operating?

Referring participants to **Handout 7.8, Section C**, discuss the difference between performance indicators and output indicators. Answer any questions.





WORKING GROUPS: PRACTICE DEVELOPING A LOGICAL FRAMEWORK.

In the same working groups, ask participants to complete a logistical framework for CMAM services in their district based on the needs they determined earlier. Explain that **Handout 7.1 Key Elements of CMAM Framework** can provide a useful framework in determining outputs/activities, as in the example in **Handout 7.9**, above. In plenary, ask working groups to compare the goals and objectives and provide example outcomes, outputs/activities and inputs. Discuss the assumptions each group made as well as the indicators.

LO.3

LO.4

LEARNING OBJECTIVE 4: DEVELOP AN ACTION PLAN FOR CMAM



Review Handout 7.1 Key Elements of CMAM Framework and become familiar with Handout 7.10 Calculating Estimated SAM Cases, Handout 7.11 Staff Needs, Roles and Responsibilities, Handout 7.12 Calculating Estimated RUTF Needs, Handout 7.13 Overview of Resources for CMAM and Handout 7.14 Matrix for Action Planning.





BRAINSTORM: INFORMATION TO ASSESS BEFORE ACTION PLANNING. Ask participants to quickly review some of the planning steps they have completed in this module so far, the conclusions they have reached and decisions made. The points they raise do not have to be exhaustive. Explain that, building on the situation analysis (needs) and logical framework (design and strategy), the next step is an action plan. Before creating the action plan, additional information is required. Ask participants to name what they think might be key information for developing an action plan. Write answers on the flip chart, asking leading questions as necessary to elicit the following answers:

- 1. Defining target population and geographical coverage, including estimating the number of SAM cases
- 2. Identifying sites, including learning sites
- 3. Determining staffing needs and staff roles and responsibility
- 4. Determining RUTF needs





DEMONSTRATION: ESTIMATING SAM CASES. Explain to participants that the parameters of the service delivery are important to quantify. Through their work on a situation analysis and logical framework, the target population can be determined. CMAM prioritizes children under 5, but the target population could be larger or narrower in certain contexts. Once the parameters have been identified, it is important to calculate the estimated number of children who need treatment for SAM. Refer participants to **Handout 7.10 Calculating Estimated SAM Cases** and demonstrate the calculation.



WORKING GROUPS: PRACTICE ESTIMATING SAM CASES. Ask participants to think back to their situation analysis. Using the information they generated there, ask them to estimate the number of SAM cases in the geographic coverage area of their proposed programme. (If they have not done so already, they should be asked to specify the geographical or administrative area where CMAM services will be provided. This assumes that CMAM is not included in the national policy and hence is not part of the national essential health care package or routine health services). Review the calculations in plenary.



PARTICIPATORY LECTURE: IDENTIFYING LEARNING SITES. Explain that a learning, or pilot, site is one where health care providers from other sites can come to learn skills during in-service training or on a learning visit. Ask participants to quickly name what they think key characteristics of a good learning or pilot site are (e.g., strong capacity, easy access). Note that establishing a learning site is an effective base on which to roll out additional services. Next, it is important to define how services will be rolled out to cover the outpatient and inpatient sites as planned and to ensure community outreach skills in all targeted communities.

LO.4



ELICITATION: CONSIDERATIONS IN SELECTING HEALTH FACILITIES. Ask

participants what should be taken into account when selecting potential health facilities for CMAM services. Possible answers include:

- Sufficient number of qualified staff (according to national policies) for expected caseload
- Expected number of patients
- Sufficient space at health facility
- Ensuring that outpatient care activities will not interfere with other ongoing activities
- Storage available
- Source of clean drinking water
- Areas of population influx and/or hot spots where caseload is always high
- Community demand



WORKING GROUP DISCUSSION: IDENTIFYING LEARNING AND

IMPLEMENTATION SITES. Ask participants, still in working groups, to discuss potential locations for learning and implementation sites in their district. Ask them to discuss the following questions:

- Which geographic locations are best?
- What kind of support will these sites need?
- Which sites seem to be good candidates and why?

Have each group share two or three key points of their discussion. Discuss and answer any questions. Next, ask participants to discuss how they would go about expanding CMAM services from the learning site:

At what pace would they roll out new services?

- How would they build capacity at new outpatient care sites?
- How would they decide where to expand?

Have each group share two or three key points of their discussion.





READING: UNDERSTANDING STAFFING NEEDS. Refer participants to **Handout 7.11 Staff Needs, Roles and Responsibilities** and ask them to read quietly. Answer any questions.





PRACTICE: CALCULATING RUTF NEEDS. Remind participants that RUTF is an essential component of CMAM, therefore, calculating estimated RUTF needs is essential. Refer participants to **Handout 7.12 Calculating Estimated RUTF Needs.** Discuss the example given and answer any questions. Then ask participants to calculate the estimated RUTF needs for the CMAM services planned in their district based on the number of SAM cases estimated above.





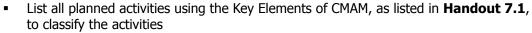


GROUP DISCUSSION: ACCESS TO CMAM SUPPLIES. Refer participants to **Handout 7.13 Overview of Resources for CMAM.** Discuss each category: staff, equipment and supplies, transport, physical structures and equipment per site. (Note that while RUTF is mentioned, actual supply should be based on RUTF needs as calculated above.) Ask participants which of the supplies on the list are challenging to obtain and what they would need to do to obtain them. Discuss and answer any questions.





Refer participants to **Handout 7.14 Matrix for Action Planning.** Discuss the overall categories and how to think through the timing of the activities. Have participants return to their working groups and, building on work completed in the past activities, ask them to:



- Develop a timeline
- Indicate responsible persons and resources for each activity (use the Key Elements of CMAM to classify the activities)

Have participants present their action plans in plenary, receiving feedback and suggestions from others.

Note: Logistical planning can be developed separately and includes specific actions on organising transportation, shelter, equipment, materials and supplies, including monitoring and reporting forms.

LEARNING OBJECTIVE 5:

PLANNING FOR SPECIAL CASES: TRANSITIONING AND CONTINGENCIES



Become familiar with **Handout 7.15 Matrix for Transition Planning of CMAM** and **Handout 7.16 Guidance for Contingency Planning for CMAM**. Refer back to **Handout 7.5 Capacity Grid for CMAM at the District Level** if necessary.

LO.5



BRAINSTORM:TRANSITION PLANNING. Explain to participants that transition refers to the process leading up to hand-over, including planning and preparation for the gradual transfer of roles and responsibilities for CMAM services to the MOH until hand-over is complete. Note that in many locations, CMAM has been initiated by NGOs or outside donors in collaboration with the MOH or local/district health office. From the outset, a plan should be in place for the MOH to eventually assume control of the CMAM services, particularly if the services will be integrated into routine health services. Planning also is required if the intervention is short term and must be phased out.

On the flip chart, create a chart with two columns, labelled "Emergency CMAM Programme" and "Non-Emergency CMAM Programme." Ask participants to brainstorm on the differences between an emergency CMAM programme and a non-emergency CMAM programme (e.g., management, goals, objectives, resources, intensity, priority within the health system, staffing, components). Write ideas on the flip chart. Based on these differences, ask participants what they would need to consider during CMAM planning if they are transitioning from an emergency to a non-emergency context.





WORKING GROUPS: PRACTICE TRANSITION PLANNING. Refer participants to Handout 7.15 Matrix for Transition Planning of CMAM and tell them to refer back to their capacity assessment at the district level. Ask each working group to fill out the matrix. Have groups compare Potential Adaptations: This is a very context-specific activity. Trainers should adapt it to audience needs and adjust the amount of time spent on this topic. This should have been discussed in much greater detail in Learning Objective 4: Develop an Action Plan for CMAM. It can also be part of the CMAM Capacity Grid (see Handout 7.5 Capacity Grid for CMAM at the District Level for reference), rather than a separate activity. Participants' professional roles will also affect this activity. For example, health care managers might need to think about long-term support for the programme, while health care providers might be more concerned with how to handle the services with current staffing levels.



PARTICIPATORY LECTURE: CONTINGENCY PLANNING. Explain to participants that the nutrition situation in any given country is often uncertain. Unexpected events or circumstances, such as civil unrest or natural disasters, might rapidly increase the number of SAM cases among already vulnerable populations. It is critical to plan for these contingencies so that the system is prepared to handle an increased caseload.

For contingency planning, the threshold level—the point where the caseload exceeds the capacity to manage it—must be determined. Factors to consider include:

Number of staff per health facility available for outpatient care

- Expected caseload
- Having a strategic plan in place to deal with an outpatient care caseload that exceeds capacity to manage it

In emergencies, it is important to consider which health facilities can offer CMAM, as well as whether more outpatient care sites will be needed and where to locate them. Human resource requirements should also be estimated.





GROUP DISCUSSION: CONTINGENCY PLANNING. Ask participants to share examples of any advance contingency planning they have done in their health centres for any situation (not necessarily undernutrition). Ask the following questions:

- What kind of fluctuations in the nutrition situation are common in their community?
- What are some key elements that they consider?

Refer participants to **Handout 7.16 Guidance for Contingency Planning for CMAM**. Show the **Contingency Planning Process** flow chart and ask participants to describe the basic elements of all of the major steps.

WRAP-UP AND MODULE EVALUATION



REVIEW LEARNING OBJECTIVES AND COMPLETE EVALUATION FORM.

- Review the learning objectives of the module. In this module, you have:
 - 1. Described key elements of CMAM and prepared for the planning process
 - 2. Identified key components of a situation analysis, and analysed and conducted a basic situation analysis
 - 3. Developed a logical framework for CMAM
 - 4. Developed an action plan for CMAM
 - 5. Planned for transition and contingencies
- Ask for any questions and feedback on the module.
- Ask participants to complete the evaluation form.



COMMUNITY-BASED MANAGEMENT OF ACUTE MALNUTRITION

MODULE SEVEN

Planning CMAM Services at the District Level

LE/	ARNING OBJECTIVES	HANDOUTS AND EXERCISES
1.	Describe Key Elements of CMAM and Prepare for the Planning Process	Handout 7.1 Key Elements of CMAM Framework
2.	Identify Key Components of a	Handout 7.2 Case Study: Situation Analysis, Ghana
	Situation Analysis and Conduct a Basic Situation Analysis	Handout 7.3 Assessing the Nutrition Situation
	basic situation Analysis	Handout 7.4 Mapping Matrices
		Handout 7.5 Capacity Grid for CMAM at the District Level
		Handout 7.6 SWOT Analysis for CMAM
		Handout 7.7 Example Capacity Grids for Outpatient Care at the Health Facility Level and for CMAM at the National Level
3.	Develop a Logical Framework for	Handout 7.1 Key Elements of CMAM Framework
	CMAM	Handout 7.8 Using a Logical Framework for CMAM
		Handout 7.9 Example Logical Framework for CMAM
4.	Develop an Action Plan for CMAM	Handout 7.1 Key Elements of CMAM Framework
		Handout 7.10 Calculating Estimated SAM Cases
		Handout 7.11 Staff Needs, Roles and Responsibilities
		Handout 7.12 Calculating Estimated RUTF Needs
		Handout 7.13 Overview of Resources for CMAM
		Handout 7.14 Matrix for Action Planning
5.	Plan for Special Cases: Transitioning	Handout 7.15 Matrix for Transition Planning of CMAM
	and Contingencies	Handout 7.16 Guidance for Contingency Planning for CMAM
Wr	ap-Up and Module Evaluation	

HANDOUTS & EXERCISES

HANDOUT 7.1 KEY ELEMENTS OF CMAM FRAMEWORK

KEY ELEMENTS FOR CMAM

	Ministry of Health (MOH) leadership
	MOH coordination
	CMAM integration into national health and nutrition policies and strategic plans
	National CMAM guidelines
	National database and repository
	CMAM support unit
	Sustainability of funding
	Free treatment for children with severe acute malnutrition (SAM)
	Contingency planning
2. /	ACCESS TO CMAM SERVICES
	Initial implementation of learning sites and gradual scale-up of CMAM services
	Inpatient care in health facilities with 24-hour care capacity
	Expanded outpatient care in decentralized health facilities
	Referral system between inpatient and outpatient care
	Qualified health care providers
	Community outreach for community assessment and mobilisation, active case-finding and referral
	CMAM integration into routine health services
	CMAM linkages with informal health systems
	CMAM linkages with other community services and safety nets
3. /	ACCESS TO CMAM SUPPLIES
	Procurement of CMAM supplies
	Management of CMAM equipment and supplies
	National production capacity for ready-to-use therapeutic food (RUTF)
4. (QUALITY OF CMAM SERVICES
	Adherence to standardised treatment protocols
	Support and supervision
	Monitoring of individual care
	Monitoring of service performance
	Evaluation of services, including coverage
5. (COMPETENCIES FOR CMAM
	Pre-service training
	In-service training
	Learning sites and visits
	Accountability for health care providers (e.g., job description, roles, responsibilities)
	Information exchange
	Research

7.2

HANDOUTS & EXERCISES

HANDOUT 7.2 CASE STUDY: SITUATION ANALYSIS, GHANA

This situation analysis was conducted in August 2007 in preparation of a pilot project to introduce CMAM into the Ghana Health Service (GHS). It provided an overview of the nutrition situation and how undernutrition is addressed in Ghana. At a later stage, after the pilot districts were identified, the situation analysis was repeated at the district level, providing more detailed information for CMAM planning at the district level.

I. NUTRITION SITUATION IN GHANA

The 2006 Multiple Indicator Cluster Survey (MICS)¹ shows an 18 percent prevalence of underweight (weight-for-age [WFA]) and a 22 percent prevalence of stunting (height-for-age [HFA]) among children under 5. Wasting (weight-for-height [WFH]) affects 5 percent of children under 5. No information is available on the prevalence of bilateral pitting oedema, but a relatively high incidence of kwashiorkor is expected as numerous cases are reportedly admitted to referral hospitals, especially during the lean period (March through September). Acute malnutrition is highest in the three northern regions (Upper East, Upper West and Northern), in the east (Volta region) and in Greater Accra, where levels can be more than double the national average. Globally, Ghana has the 15th highest burden of children suffering from severe wasting.²

The table below presents the results of nutrition surveys conducted in different regions of Ghana. None of the surveys measured bilateral pitting oedema or mid-upper arm circumference (MUAC).

Table 1. Undernutrition Rates of Priority Regions in Ghana (indicators based on the NCHS references)

Source			Severe Wasting	Wasting	Stunting	Underweight
(age group)	Date	Geographic Area	(% < -3 z-score)	(% < -2 z-score)	(% < -2 z-score)	(% < -2 z-score)
		National	1.3	7.1	29.9	22.1
		Upper East Region	2.4	12.9	31.7	32.4
DHS	Aug/Oct	Upper West Region	2.6	11.0	34.1	25.9
	2003	Northern Region	1.0	6.6	48.8	35.5
(0-59 months)	2003	Volta Region	3.1	13.9	23.3	25.7
		Greater Accra Region	2.7	7.2	13.9	11.5
		Central Region	0.0	3.0	31.6	22.0
		National	0.9	5.4	22.4	17.8
		Upper East Region	2.8	11.6	28.4	29.1
MICS	Aug/Oct	Upper West Region	0.3	7.7	22.5	19.1
	2006	Northern Region	1.1	7.1	30.5	26.8
(0-59 months)	2006	Volta Region	2.1	4.8	20.9	20.3
		Greater Accra Region	1.1	3.1	7.7	9.8
		Central Region	0.0	3.7	26.4	16.3
GHS	2005	Dangbe East District, Greater _Accra Region	NA	9.4	NA	NA
(0-59 months)		Ga District, Greater Accra Region	NA	9.9	NA	NA

¹ Ghana Multiple Indicator Cluster Survey 2006, Ghana Statistical Service, February 2007.

² Wasting time for wasted children: severe child undernutrition must be resolved in non-emergency settings, Viewpoint, R. Gross and P. Webb, The Lancet, 2006; 367:1209-1211.



2. CAPACITY FOR CMAM

2.1 Enabling Environment for CMAM

Ghana Health System Organisation

The Ghanaian health system is administered through three primary bodies: the Ministry of Health (MOH), the GHS and private and mission health facilities. The MOH is responsible for national health policy formulation, resource mobilisation and health service delivery regulation. It also is responsible for physician pre-service curriculum and training. The three physician teaching hospitals are part of the MOH but have some degree of autonomy. The GHS, an autonomous body, is responsible for health care provision, in accordance with MOH policies, through public non-teaching hospitals and health centres. The GHS provides in-service training and develops guidelines and plans for implementing national policies. Private and faith-based health facilities, such as mission hospitals, administer about 40 percent of health care services in the country. While independent, these facilities are bound by national MOH policies and GHS guidelines, and they submit statistics to the GHS.

The GHS is organized into eight divisions, encompassing administrative, financial and care services. Health services are covered under two divisions: Institutional Care, which covers clinical services, and Public Health, which covers maternal and child health and nutrition (MCHN). The Public Health division is divided into three departments: Family Health, Health Promotion, and Disease Surveillance and Control. The Family Health department comprises the Nutrition Unit and the Reproductive and Child Health Unit. The Nutrition Unit has assigned officers for supplementary feeding, infant and young child feeding (IYCF) and micronutrient supplementation and fortification. At the regional and district levels, there are assigned nutrition officers, while at the sub-district levels, a health director is in charge of nutrition and other health activities.

Health and Nutrition Policies

The MOH five-year Programme of Work outlines national priority health and nutrition programs. In the 2007 Annual Programme of Work, there is a strong focus on preventive nutrition through essential nutrition actions (ENAs), IYCF and micronutrient fortification and supplementation. The Programme of Work specifies facility- and community-based management of malnutrition, without further defining it.

Nutrition priorities of the GHS are outlined in a strategy document entitled "Imagine Ghana Free of Malnutrition." Like the MOH Programme of Work, it has a strong emphasis on prevention, but with an overall objective "to contribute to the reduction of malnutrition." Specific objectives are "to provide curative services to individuals who are ... malnourished" and "to improve the management of children with protein energy malnutrition." As with the MOH Programme of Work, the term "malnutrition" is not defined.

Nutrition is a priority for the MOH. Overall, severe acute malnutrition (SAM) is a recognized medical priority that must be addressed. The Nutrition Unit of the GHS has strong interest in CMAM but lacks the capacity to lead the process of strengthening CMAM services. Most key nutrition stakeholder agencies were represented at a the United States Agency for International Development (USAID)- and Food and Nutrition Technical Assistance Project (FANTA)-organized meeting on August 23, 2007, in Accra, and all expressed keen interest and support for strengthening CMAM services.

Other GHS health priorities and strategies include the Expanded Programme of Immunisation (EPI), integrated management of childhood illness (IMCI), Guinea worm eradication, and provision of antiretroviral therapy (ART) for HIV.



National CMAM Guidelines

There are no national CMAM guidelines in Ghana. A policy for nutrition rehabilitation, written in 1995, was a significant step that should be updated. Hospitals and nutrition rehabilitation centres (NRCs) might have their own treatment protocol, but they are not standardised and vary by facility. Consequently, undernutrition is frequently described in non-specific terms, ranging from underweight to weight loss to wasting, leading to acute malnutrition not being identified, referred or treated in a uniform manner.

Information, Research and Documentation

Nutrition surveillance is weak, with most information obtained from growth monitoring (WFA). Information on wasting (WFH or MUAC) and bilateral pitting oedema is lacking.

Some information and experience sharing related to nutrition does occur through an inter-agency nutrition technical working group, which is regularly organized by USAID/Ghana for donor agencies, the United Nations (UN) and some nongovernmental organisations (NGOs).

The University of Ghana's Department of Nutrition and Food Science, in partnership with the University of California at Davis, is conducting research on lipid-based nutrient supplements (LNS) for complementary feeding. Other research institutions in Ghana conducting health, nutrition and medical research include the Food Research Centre, the Noguchi Memorial Institute for Medical Research (part of the University of Ghana, College of Health Sciences), the GHS Health Research Unit and the Kintampo and Navrongo Health Research Centres.

Funding Availability

USAID's implementing partners support the Community-Based Health Planning and Services Initiative (CHPS) and the GHS in general. The Japanese International Cooperation Agency is also supporting the expansion of CHPS coverage. The United Nations Children's Fund (UNICEF) supports the Catholic Relief Services (CRS) Integrated Nutrition Action Against Malnutrition (INAAM) programme in the Upper West region. Moreover, the United Nations Children's Fund (UNICEF) committed funds to procure locally produced ready-to-use therapeutic food (RUTF) in 2008. There is currently no funding in Ghana for training or for procuring therapeutic supplies, including therapeutic foods (e.g., therapeutic milks, RUTF). The World Bank is about to provide US\$15 million for nutrition programming, which will be managed by the GHS.

2.2. Access to Health Services for CMAM

Inpatient Care

Hospitals in Ghana provide services for treatment of acute malnutrition but have no standardised treatment protocol in place. Nutrition rehabilitation is based on an improved milk diet. About 10 of the 42 NRCs provide residential (i.e., inpatient) care based on administering an improved diet of enriched porridge and local foods. No NGO programmes provide inpatient treatment of SAM.

Outpatient Care

Undernutrition is managed through outpatient services at the 42 (number is uncertain) NRCs providing an improved diet of enriched porridge and local foods. CRS provides outpatient care for SAM with UNICEF support in Upper West region (see section 3 below).

Health Care System

The country comprises 10 regions, divided into 139 districts. Each region has a regional hospital, which is the highest referral level within the health system. District hospitals operate at the district level, though they vary in levels of staffing and equipment. Some new districts lack hospitals. Districts are further divided into sub-districts, which have health centres. Health centres are headed by nurses and have other ancillary staff. Some larger urban health centres, called polyclinics, are staffed with physicians.



The GHS operates at each administrative level through regional health directorates, district health directorates and sub-district health directorates. Services for children under 5 were recently mandated to be free of charge, though this has not been uniformly applied, and central-level reimbursement to facilities has not yet occurred. Consequently, some facilities must charge for services to children under 5. A new national health insurance scheme covers costs of care for the indigent, who must be enrolled in the programme. Several of the health facilities FANTA visited actively encourage or even assist patients in enrolling in the insurance plan. However, the cost of obtaining a photo needed for the insurance card was frequently cited as an obstacle to registration.

Beyond the sub-district level, community-level health services are provided through different mechanisms. Two of the more-developed mechanisms include child welfare outreach points and CHPS zones. First, health centres might operate monthly child welfare outreach services at a community structure or under a tree, where nurses and community volunteers conduct monthly growth monitoring and promotion (GMP) of children under 5, ante- and post-natal care, EPI, treatment of minor illnesses, health and nutrition education, first aid and referral. FANTA observed 50 to more than 100 mothers and children at each of the outreach points visited. There is strong and effective community mobilisation to promote participation in the monthly services.

Next, CHPS zones include communities of 3,000 to 4,500 people (generally one to three communities), to which a community health officer³ is assigned to provide primary health care (PHC) services out of a CHPS compound (the nurse's home and office, built by the community) and through frequent follow-up home visits. The community health officer is supported by a number of community health volunteers selected by a community health committee that consists of community leaders, women's and youth groups, traditional birth attendants and others. Not all health centres provide child welfare outreach services, and while CHPS zones have been planned nationally, coverage of active zones—i.e., those assigned a trained and equipped community health officer with active volunteers—is still very limited, with a concentration of active zones in the Upper East region. Currently, in most districts within the country, less than 10 percent of CHPS zones are active. The GHS is working toward obtaining 100 percent coverage in all districts in Ghana by 2015.

Undernutrition is treated through inpatient care in hospitals and through inpatient or outpatient care at NRCs, which generally have high default rates. The lack of national CMAM guidelines translates into non-standardised treatment and non-uniform admission criteria, ranging from low WFA to low WFH to weight loss to visible wasting. Consequently, undernutrition screening at these facilities does not always target or identify the acutely malnourished, thereby impeding access. Hospitals tend to admit severely acutely malnourished children to the paediatric wards or assign a specific malnutrition ward. For instance, the Princess Mary Louise Children's Hospital in Accra has assigned one of their four wards for cases of severe undernutrition. At the time of the visit, over one-quarter of all the inpatients who were admitted were children with severe undernutrition.

The NRCs, some of which provide residential (inpatient) nutrition care, tend to be clustered in more urban areas. Referral from hospital-based inpatient services to NRCs for continued outpatient nutrition rehabilitation of stabilised cases is done only when a nearby NRC exists. NRCs with day programmes do refer cases with serious illness back to inpatient care at the hospital level. In the NRCs, mothers/caregivers of the malnourished children prepare the improved food with guidance and education from the staff.

³ A community health officer is a community health nurse or midwife with additional training.



Thus, there is a well-developed health care delivery system in Ghana from community-based child welfare outreach points and CHPS zones providing primary health care, to sub-district and district health centres and hospitals providing primary and secondary health care. There is good potential to address SAM in inpatient and outpatient care in this structure.

Staffing

Hospitals and health centres generally have adequate staffing, with some exceptions in the new districts. Health centres conduct community outreach through outreach satellite points or through CHPS zones. Health centres have state-registered nurses, community health nurses and/or midwives. As noted, CHPS zones are staffed by one community health officer. In a recent initiative, the Ministry of Manpower, Youth and Employment has hired and trained senior secondary school students to become extension workers. These students conduct tasks for different government agencies, with health as one of the sectors, thus becoming health extension workers (HEWs).

NRCs are supposed to be staffed by one nutrition officer (requiring a bachelor's degree) and one nutrition technical officer (requiring a two-year diploma). In reality, they often have just one officer, usually the less-qualified nutrition technical officer. A nurse may run the NRC. The NRC health worker may be assisted by community volunteers or HEWs.

The community outreach activities often benefit from the supplemental contribution of community health volunteers and community health committees.

Community Screening and Referral Systems

Community screening for acute malnutrition has been limited to child welfare outreach points organised from the health centres, using weight loss or visible wasting as evidenced on a WFA growth chart.

While referral of cases between hospitals and NRCs does occur, NRC links with the communities are nonexistent. Community screening and referral of SAM cases to NRCs would be a challenge in the absence of an institutionalized community outreach system. Moreover, active community screening of SAM would imply an increased caseload, a situation with which the NRC would have difficulty coping. Without community outreach for early detection, referral and follow-up of cases through HEWs or community health nurses and officers linked with community volunteers, it would be difficult for the NRCs to take up outpatient care for SAM.

2.3. Access to CMAM Supplies

Therapeutic foods such as F75, F100, combined mineral and vitamin mix (CMV) and ReSoMal are not available in Ghana. Hospitals and NRCs prepare and administer improved milk recipes, cereal-based porridges and local foods as an improved diet, though this diet lacks the micronutrient content and energy density to be considered therapeutic foods. Even when these institutions produce improved foods, insufficient quantities require that they be administered as a supplement to porridges. NRCs tend to provide two to three wet meals daily, requiring mothers/caregivers to bring their children to the centre between 8 am and 2 pm Monday through Friday. This burden results in high default rates, infrequent attendance and high relapse rates as children will not fully recover despite the weight gain.

Some health professionals have been very innovative. Several initiatives prepare fortified milks and foods based on the F75, F100 and RUTF formulae from the World Health Organization (WHO) quidelines. However, due to the lack of CMV, the actual F75, F100 or RUTF formulae are not achieved. One nutritionist had a local pharmacy producing a mineral mix to mimic CMV, which turned out to be incomplete and very expensive. The Princess Marie Louise Children's Hospital in Accra produces a peanut butter paste in its kitchen based on the RUTF recipe, with an incomplete mineral and vitamin mix. The hospital produces 5 kg of peanut paste every two days that is neatly packed in plastic containers with lids.



An estimate of the expected RUTF needs for the treatment of **all** severe acutely malnourished children under 5⁴ in Ghana in one year would be **958 metric tons**. Calculations are based on the estimated point prevalence rate of SAM augmented by the expected yearly incidence rate, the daily provision of 200 kilocalories of RUTF per kilogram of body weight, an average weight of the affected child population of 8 kg and an average length of treatment of eight weeks. However, it is never expected that CMAM services would cover the entire country or achieve national coverage during the initial years of implementation. On the contrary, CMAM services are expected to start at learning sites and target specific and limited populations in specific locations before gradual scale-up.

WFP provides a fortified supplementary food (e.g., corn-soy blend [CSB])—not a therapeutic food—for use in wet feeding at some of the NRCs. There is a history of producing a fortified blended food (FBF) called Weanimix⁵ in Ghana. Some of the hospitals and health centres have been provided mills for producing these local blends as well as for additional income generation from the milling.

The system of provision of essential drugs is generally well established. Procurement of drugs is organised through central medical stores. No stock-outs in the drug supply were reported in the places that were visited.

Hospitals and NRCs lack infant weighing scales and sometimes infanto-meters (height boards). Patient registers, patient records and statistical forms are not standardised and depend on individual facility efforts.

In contrast, the CRS INAAM program has sufficient therapeutic food and measuring equipment. However, its medical treatment protocol does not include drugs for treating underlying infections. The programme uses MUAC for community screening; however, the MUAC tapes it uses are colour-coded with red measuring up to 125 mm—identifying moderate acute malnutrition (MAM) and SAM—while the cutoff point for severe wasting in use is 115 mm (above the more commonly accepted 110 mm). In addition, this programme has access to 16 metric tons of imported RUTF (Plumpy'nut), of which a certain quantity is ready-to-use supplementary food (RUSF; e.g., Supplementary Plumpy), whose use in the program is unclear.

2.4. Quality of CMAM Services

Due to the lack of national guidelines for CMAM, there are significant variations across facilities in terms of admission and discharge criteria, treatment protocol, patient registration, individual record-keeping and programme monitoring. There is neither a national system of data collation nor surveillance. The ad hoc approach has significant implications for the quality of the individual treatment and for the quality and consistency of the services. For instance, admission and treatment might be based on WFH, WFA, visible wasting or bilateral pitting oedema, weight loss or severe clinical anaemia. Target weights or target WFH (z-score or percentage of the median) generally are not documented in patient registers or records. As a result, progress is often subjectively interpreted as any consistent weight gain, which means discharge criteria are not standardised. While staff might perform competently—i.e., follow the limited guidelines they have—they are significantly hampered by the lack of guidelines.

³ A community health officer is a community health nurse or midwife with additional training.

⁴ RUTF is not administered to children under 6 months; however the RUTF estimates are based on children 0 to 59 months and are therefore slightly overestimated. Neither the Demographic and Health Survey (DHS) nor the MICS provide wasting prevalence rates for the 6- to 59-month-old age group.



2.5. Competencies for CMAM

The June 2007 training workshop was the first introduction to the WHO protocol for the management of SAM.

The lack of national CMAM guidelines equates to inadequate pre- and in-service training (and curricula) for physicians, nurses and nutrition officers. While some facilities benefit from staff that had access to the WHO protocol from the Internet or elsewhere or conducted on-the-job training after the June 2007 workshop, there are no formal curricula or training programs.

The GHS has not profited from the presence of NGO programs for CMAM as seen in countries with recurrent emergencies and high inputs of international expertise (e.g., Ethiopia, Malawi, Niger, Sudan).

3. MAPPING OF HEALTH, NUTRITION AND COMMUNITY ACTIVITIES AND PROGRAMMES.

3.1. Outpatient Care for SAM

The CRS (and UNICEF) INAAM program in Upper West region covers 108 target communities in four districts and provides 1,000 kilocalories daily of RUTF free of charge to children 6 to 36 months with a MUAC below 115 mm. A food ration (CSB and vegetable oil) is also given as an incentive to all children attending monthly growth monitoring and promotion services.

3.2. Blanket Supplementary Feeding Programme

The World Food Programme (WFP) supports a blanket supplementary feeding programme (SFP) in the three northern regions in 138 centres covering 170 communities in 17 districts. Pregnant and lactating women (about 10,000) and children 6 to 23 months (about 14,000) receive a monthly dry take-home ration (e.g., CSB, wheat flour) during the lean season from March through September. Children 2 to 5 years (about 36,000) receive wet rations (breakfast and lunch) prepared at the feeding centres by volunteer mothers Monday through Friday year-round. Health services offered at the feeding centres include health and nutrition education, vaccination, deworming and micronutrient supplementation. In addition, a preschool is organized for 4- and 5-year-olds if community volunteers are available. Inputs from the communities are requested in the form of labour and food supplies, such as additional ingredients. WFP procures two-thirds of the food for the SFP locally, with an agreement that 100 percent will be purchased within Ghana by 2010. It is expected that the Ghana government will take over the program in 2010.

3.3. Other Health and Nutrition Programmes

Child survival activities fall under High Impact and Rapid Delivery (HIRD) interventions, supported in part by UNICEF. HIRD activities include promotion of breastfeeding and complementary feeding, distribution of insecticide-treated nets (ITNs), use of oral rehydration solution and other services that address the primary causes of mortality for children under 5. There is a strong emphasis on addressing Millennium Development Goals (MDGs) in Ghana's health system, particularly in reducing child mortality (MDG 4).

USAID-supported programmes include:

- The Community-Based Health Planning and Services Initiative Technical Assistance (CHPS-TA), a Population Council program, provides support to the national-level CHPS programme in the 30 USAID priority districts in the seven southern regions. It has updated job descriptions for community health officers and volunteers, developed curricula for community health officer schools and updated the community health officer in-service training manual.
- The Ghana Sustainable Change Project (GSCP), an Academy for Educational Development (AED) project, supports communication and social marketing activities in more than 100 sub-districts of the



30 USAID priority districts. GSCP has developed communication materials (e.g., posters, pamphlets, counselling cards) and training materials, as well as behaviour change communication (BCC) messages, primarily focused on reproductive health, child health (particularly IYCF) and HIV/AIDS care and support. GSCP engages communities through community mobilisation campaigns organised through national level stakeholders, regional coordination committees, district level advocacy and sub-district action.

- The Quality Health Partners (QHP) programme of EngenderHealth helps the GHS improve the quality of reproductive and child health services. Recent activities include developing a rapid integrated management of childhood illness (IMCI) course with a shortened curriculum, incorporating IMCI into the national pre-service training curricula for nurses and medical assistants (ancillary position below a nurse), developing quality assurance questionnaires and tools, and supporting regional planning workshops for HIRD interventions.
- Opportunities Industrialization Centers International (OICI) conducts a food security and MCHN
 programme in northern Ghana. Activities include health and nutrition education, GMP, distribution
 of incentive food rations for BCC session participants, deworming, and training of community health
 agents.

Programmes run by World Vision, the Adventist Development and Relief Agency, CRS and others have nutrition components, such as nutrition education, promotion of exclusive breastfeeding (EBF) and complementary feeding practices, and Positive Deviance (PD)/Hearth.

4. SWOT ANALYSIS FOR CMAM

A group of stakeholders involved in nutrition activities in Ghana – comprising the GHS, donors (USAID, the Dutch Embassy), UNICEF, WHO, WFP and NGOs – conducted a brainstorming exercise in August 2007 to review the capacity of the Ghanaian health system in order to introduce CMAM. An analysis of strengths, weaknesses, opportunities and threats (SWOT) was conducted (see the next page) reflecting the following areas:

- 1. Capacity of the Ghanaian health system for CMAM
- 2. Capacity for quality CMAM services
- 3. Human resources development for CMAM
 - a. Capacity of health planners and managers
 - b. Capacity of physicians, nurses (SRN, CHN/CHO, PHN), nutrition officers and nutrition technical officers
- 4. Capacity of the enabling environment for CMAM



SWOT ANALYSIS FOR CMAM (GHANA, AUGUST 2007)

STRENGTHS	WEAKNESSES
Community outreach points	No national guidelines or treatment protocols for SAM
- CHPS zones	■ Therapeutic feeding supplies unavailable (e.g., F75,
- Health volunteers	F100, RUTF)
- Other community programmes	 No teaching curriculum for SAM (pre-service or in- service)
■ Free treatment for children under 5 (policy)	 Lack of equipment (e.g., infanto-meters, scales, MUAC
■ NGO presence	tapes)
	Not enough staff
	Staff skills and knowledge insufficient
	■ Community awareness of SAM insufficient
OPPORTUNITIES	THREATS
■ Government awareness	■ Funding
 MOH plan of work to address undernutrition 	- Availability
- GHS strategy document	- Cost of therapeutic foods: F75, F100, RUTF
Development partners are interested and committed	- Sustainability
Community structures:	■ Barriers
 District assemblies/government structures can be engaged 	 Existing resistance to accessing health services and to long inpatient stays
 Mother-to-mother support groups 	 Acceptability of RUTF
■ Training could be mainstreamed: in-service and pre-	Underlying conditions
service	- Food insecurity and poverty
 Other strong nutrition programmes (e.g., promotion of exclusive breastfeeding) 	- Limited access to clean water and sanitation
,	■ Vertical program approach

5. CONCLUSION: DETERMINED NEEDS

The situation analysis confirmed the need to introduce CMAM into Ghana's health system in a phased manner.

7.3

HANDOUT 7.3 ASSESSING THE NUTRITION SITUATION

A. FOR EMERGENCY SETTINGS

Prevalence of acute malnutrition (nutrition surveys) may be used to indicate whether a CMAM programme is needed. However, to better understand the nutritional status of a population and see the big picture, other data and information should be used in addition to prevalence data.

The decision to start a programme to treat acute malnutrition is often based on large numbers of severely malnourished children who need life-saving treatment. Prevalence of acute malnutrition (global acute malnutrition [GAM] and severe acute malnutrition [SAM] rates) can provide a good idea of what is going on at that time. In the past WHO used a decision chart based on prevalence rates of wasting to determine when selective feeding programmes were needed. WHO cutoffs for wasting¹ and mortality rates are still used to indicate a possible emergency, which should be investigated and addressed if necessary.

As a rule of thumb, a GAM rate of more than 15 percent and SAM of more than 2 percent and/or a crude death rate (CDR) > 1/10,000/day might indicate an emergency and suggests further investigation is needed to determine if an emergency nutrition intervention is justified. High GAM and SAM rates might occur in situations that are not considered emergencies. For example, prevalence of acute malnutrition is always high in India and Bangladesh. SAM levels often increase sharply during certain seasons and might be high enough on an annual basis to justify provision of treatment of SAM as part of the routine health services for children under 5. GAM of 5 percent and SAM of less than 1 percent are considered normal for a developing country. The levels of GAM relative to SAM should also be considered. This might provide some indication of what is going on. For example in some countries, HIV has contributed to increasing SAM among children in recent years where previously SAM was not a significant problem (e.g., Mozambique, Zambia, Kenya).

If GAM is high and SAM is relatively low: It is likely the causal factors are primarily (but not only)

due to insufficient access to food (N.E. Kenya).

If GAM is very high and SAM low, this could be due to

high mortality related to SAM.

If GAM and SAM are both high: This is likely to be due to a combination of food

shortages and insufficient health and care practices

(Niger, Bangladesh).

If SAM is high and GAM is relatively low: This is likely to be due to disease, particularly

HIV (Mozambique, Zambia).

¹ The nutrition situation is also considered serious if GAM is between 10 percent and 14 percent and there are aggravating factors such as a general ration that is below the mean energy requirement, an epidemic of measles or whooping cough, a high incidence of respiratory infections or diarrhoeal disease and/or a CDR > 1/10,000/day. (WHO. 2000. Management of Malnutrition in Major Emergencies. Geneva: WHO.)



B. FOR DEVELOPMENT SETTINGS

In development settings, it is important to determine the nutrition situation in the community, district, region or country where you will be working. Service or Programme planners should gather important nutrition information using existing resources such as the Demographic and Health Surveys (DHS), the UNICEF Multiple Indicator Cluster Surveys (MICSs) and any surveys done locally or nationally by the government, district or NGOs. Key data include prevalence of moderate and severe wasting, underweight, stunting and, if available, bilateral pitting oedema. It might also be useful to gather information on illness and micronutrient deficiencies.

Example Nutrition Information from Secondary Sources*

Source	Age Group	Date	Geographic Area	% Wasting (weight-for- height < -2 z-score)	% Severe Wasting (weight- for-height < -3 z- score	% Stunting (height-for- age < -2 z- score)	% Underweight (weight-for- age < -2 z- score
DHS	0-59 months	Sept 2006	Eastern Region	8.4	1.2	35.3	22
District Health Office	0-36 months	Aug 2007	Eastern Region	6.2	0.9	36	25
NGO	6-59 months	Dec 2007	District A in Eastern Region	9.4	1.6	NA	NA

^{*} Specify if prevalence estimates are based on National Centre for Health Statistics (NCHS) Reference Population or WHO Growth Standards are used and provide prevalence estimates with 95% confidence intervals.

The above information allows planners to determine how critical the nutrition situation is in the districts or regions for which they are planning. The table below is a WHO reference to determine the significance of the nutrition problem, based on anthropometry. This is just one method of classifying the urgency of a problem; other factors must also be considered.

Prevalence Range WHO Uses to Categorize the Public Health Significance of the Prevalence of Different Measures of Undernutrition*

	% Stunted (height-for-age)**	% Wasted (weight-for-height)**	% Underweight (weight-for-age)**	
Low (Acceptable)	< 20	< 5	< 10	
Medium (Poor)	20-29	5-9	10-19	
High (Serious)	30-39	10-14	20-29	
Very High	≥ 40	≥ 15	≥ 30	

^{*} The above categorization is not based on correlations with functional outcomes; it simply reflects a convenient statistical grouping of prevalence levels from different countries. (WHO. 1995. Physical Status: The use and interpretation of anthropometry, WHO Technical Report Series.)

^{**} These indicators are expressed as <-2 z-score.



C.TRIANGULATE DATA

When looking at prevalence rates, it is also important to **look at several other sources of information and data.** This is often called **triangulation**.

A joint agency initiative known as Standardised Monitoring and Assessment for Relief and Transition (SMART) has developed a standard methodology and protocol for conducting survey and assessments that incorporate nutrition prevalence data, mortality rates and food security. SMART has been developed for use in crises, but the recommendations for analysis in context apply to non-emergency situations (www.smartindicators.org).

- 1. Trends over time to see what is "normal": In many countries, there is a seasonal peak for acute malnutrition at the same time every year. For example, in Malawi, seasonal prevalence of SAM begins to rise in December and fall in April in the pre-harvest season. This happens every year. Looking at trends is important because it can:
 - Show what is considered "normal" for the context
 - Help determine when to plan for expected increases in admissions (increased caseload during peak seasons)

When prevalence and/or admissions increase outside of normal peak periods, this can indicate a possible crisis or changes in access to food and should be investigated. In Malawi, for example, when SAM rates began to creep up in October 2005—well before the seasonal peak—it was clear that this was not the norm. The increase was due to total harvest failure in some areas.

- 2. Admissions to therapeutic and/or supplementary feeding: Unexpected increases in the number of admissions (e.g., above previous years and/or outside of normal seasonal peaks) can be a useful early indicator of an impending crisis. For example, in Niger in 2005, admissions to therapeutic feeding began to increase sharply much earlier than would be expected. This information can help planners prepare for increased caseloads.
- 3. Surveillance data (routine screening, growth monitoring and health surveillance data): Severely malnourished children might be detected and referred through ongoing screenings or routine growth monitoring. Health surveillance data can provide information on disease outbreaks and epidemics.
- 4. Death (mortality) rates: It is vital to know whether death rates are above acceptable levels. In extreme cases, prevalence rates might appear low due to high mortality rates.
- 5. Morbidity rates and trends: There might be seasonal trends for illnesses such as diarrhoea and malaria or there might have been a recent epidemic (e.g., measles, whooping cough). This could temporarily lead to a sharp increase in the number of acutely malnourished children.
- 6. Contextual analysis: It is important to look at what is going on in the community. Some key questions to ask are:
 - Are there population movements that could lead to a sudden influx?
 - Are there hot spots where acute malnutrition is always higher than other areas?
 - Are other services or programmes being implemented?

D. CAUSES OF UNDERNUTRITION IN THE COMMUNITY

In addition to triangulating data and information to confirm their accuracy, it is useful to understand the causes of undernutrition (UNICEF, see **Module 2, Handout 2.1 Causal Framework of Undernutrition**) and the significance of factors that contribute to undernutrition. This will help planners

to better tailor CMAM services to the needs of the community. Below are examples of information to access and triangulate, by source.

Population surveys: 6-59 months population size and structure, geographic differences, prevalence of illness (diarrhoea, measles, malaria, acute respiratory infections), disease outbreaks, care and feeding practices, health service provision, access to health services

Surveillance and early warning systems: Seasonal norms and patterns, food security information, household food availability and consumption patterns, household food access, household food diversity, trends (according to seasonal norm)

Other sources: Care and feeding practices, community norms, barriers to access, causes of defaulting learned from survey reports, focus group discussions, key informant and individual discussions, reports, publications or other sources

7.4

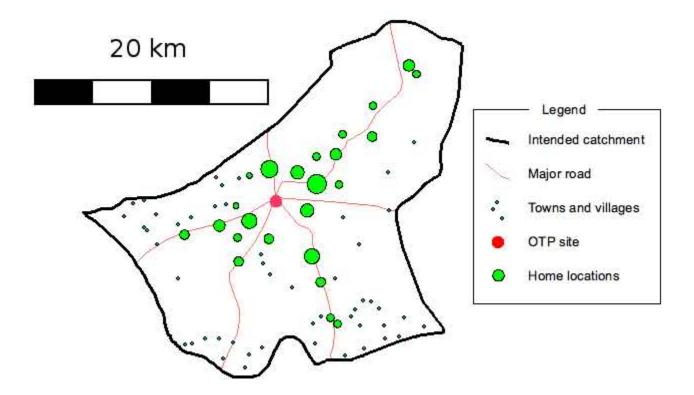
Module 7: Planning CMAM Services at the District Level

HANDOUT 7.4 MAPPING MATRICES

It is important to know and map how the district health system is structured, what other services and initiatives exist and who is doing what, where and how. CMAM services should complement and link with existing programmes. Use the matrices below and separate sheets to describe or list this information.

Develop a spatial map of the district showing district and sub-district boundaries, major roads, major settlements, rivers, health facilities and other relevant information.

EXAMPLE OF SPATIAL MAPPING (SOURCE: M. MYATT, SQUEAC)





MATRIX I: CMAM, HEALTH AND NUTRITION MAPPING

District:

Organization:

Date:

CMAM

CMAM											
Sub-district	Communities (list all by name)	Total Population (add source and date)	Population Under 5 (% of total pop)	Expected Number of Children With SAM (prevalence at start/certain date)	Expected Number of Children With SAM in One Year (prevalence plus incidence*)	Health Facilities (list type per location)	Inpatient Care Sites	Outpatient Care Sites	Supplementary Feeding Sites	SAM/MAM Service Start Date (per site and partner agency)	Market Place and Day
Sub-district 1	1										
	2										
	3										
	4										
	5										
Sub-district 2	1										
	2										
	3										
	4										
	5										
Sub-district 3	1										
	2										
	3										
	4										
	5										

^{*} To determine the expected number of children with severe acute malnutrition (SAM) in one year, see **Handout 7.10 Calculating Estimated SAM Cases**.

MATRIX 2: OUTPATIENT CARE MAPPING

(If services did not yet start, use this matrix for strategic planning.)

District:
Organization:
Date:

Outpatient Care

Outpatient	Care						
Health Facility With Outpatient Care (list names)	Health Facility Catchment Area (list communities)	Health Care Providers in Charge of Outpatient Care (list number, function and/ or names)	Community Health Workers in Charge of Outpatient Care (list number, function and/or names)	Volunteers in Charge of Outpatient Care (list number, function and/or names)	Day of Weekly Outpatient Care	CMAM Start Date per site	Comments

MATRIX 3: HEALTH, NUTRITION AND OTHER COMMUNITY SERVICES, SYSTEMS AND INITIATIVES

List (in the matrix or on a separate sheet) all actors involved in strengthening health, nutrition, food security, livelihoods, economic opportunities, orphans and vulnerable children (OVC), community outreach, community-based activities and organisations and other relevant formal and informal activity and information structures. For each, specify focus area, target population, geographical coverage and any other relevant information.

Health, Nutrition and Other Community Services, Systems and Initiatives

Community Services (focus area)	Target Population	Impact Area	Partner Agency	Community Outreach (strategy, actors, #)	Other Relevant Information	Comments

HANDOUT 7.5 CAPACITY GRID FOR CMAM AT THE DISTRICT LEVEL

(NOTE: ADD SUPPLEMENTARY FEEDING IF APPROPRIATE)

Key Elements of CMAM to Address	Who Currently	How Currently	MOH Capacity to Do This	Gaps	Solutions	Priority
ENABLING ENVIRONMENT FOR CM	1AM					
CMAM technical leadership (at district level and links with a national/ regional technical task force):						
CMAM coordination system (at district level and links with a national/ regional coordination system):						
CMAM guidelines: -Do CMAM national guidelines exist? -Are they disseminated and in use?						
Funding: -Can costs for outpatient care supplies, supervision and training (including ready-to-use therapeutic food [RUTF]) be incorporated into the district budget?						
Free treatment for children under 5 with severe acute malnutrition (SAM) in place:						
Contingency planning: -How will the district manage seasonal and unexpected increases in caseload?						



Key Elements of CMAM to Address	Who Currently	How Currently	MOH Capacity to Do This	Gaps	Solutions	Priority
ACCESS TO CMAM SERVICES						
Learning site: -Is there a learning site for inpatient and outpatient care?						
Community outreach: -Are community assessment and mobilisation provided? -Are effective active case-finding and referral and follow-up home visits of problem cases in place?						
Inpatient care: -Is there inpatient care for children with SAM with medical complications and infants under 6 months with SAM?						
Outpatient care: -Is there outpatient care for children with SAM without medical complications?						
Referral mechanisms: -What mechanisms exist to ensure children can be referred from outpatient care to inpatient care and vice versa? -How are they transported?						
Staff: -Are there enough qualified health care providers to provide inpatient and outpatient care? If not, can more be trained? -Is a district health manager appointed as a CMAM focal point? -Is a district community outreach coordinator appointed as a CMAM focal point? -Are there enough outreach workers (e.g., community health workers [CHWs] and/or volunteers) for screening and referral in the community? If not, can more be trained?						
Integration into routine health services (e.g., prevention of mother- to-child transmission of HIV [PMTCT], growth monitoring and promotion [GMP], integrated management of						



Key Elements of CMAM to Address	Who Currently	How Currently	MOH Capacity to Do This	Gaps	Solutions	Priority
ACCESS TO CMAM SUPPLIES						
Procurement system: -Who procures therapeutic food and medicines and other equipment and supplies?						
Management system for supplies: -Is there a reliable supply of RUTF? -Is there a reliable pipeline for essential drugs? -Where will outpatient care treatment cards, RUTF ration cards and referral slips come from?						
Storage: -Do health centres have storage capacity?						
Transportation: -Is there transportation (and a budget) to bring RUTF and medicines to health facilities?						
QUALITY OF CMAM SERVICES						
Adherence to national and international guidelines and treatment protocols:						
Support and supervision system: -For heath care providers at the health facility? -For outreach workers (e.g., CHWs, volunteers) in the community?						
Individual monitoring of cases: Registration, treatment cards, ration cards						
Monitoring and reporting system of services with standardised tools: -Tally sheets, monthly site report						
Links with national health management information system (HMIS):						
Evaluation of the effectiveness of services (e.g., performance, coverage; barriers to access; causes of defaulting, non-response and death):						



Key Elements of CMAM to Address	Who Currently	How Currently	MOH Capacity to Do This	Gaps	Solutions	Priority
COMPETENCIES FOR CMAM						
Pre-service training: -Is management of SAM and MAM part of the training curriculum of health professions?						
In-service training: -For inpatient and outpatient care, and at learning sites?						
Continuous training (e.g., mentoring, refresher training, learning visits, internships):						
Accountability: -Is CMAM included in job descriptions?						
-Information exchange system: (Informative research ongoing)						

HANDOUT 7.6 SWOT ANALYSIS FOR CMAM

STRENGTHS, WEAKNESSES, OPPORTUNITIES AND THREATS (SWOT)

In planning for CMAM services, it is important to identify the current community/district strengths on which you can build a programme and weaknesses that must be addressed. Opportunities to support the programme and threats (constraints) that could impede the success of CMAM services must be explored.

CAPACITY OF HEA	ALTH CARE SYSTEM FOR CMAM	
Current	Strengths	Weaknesses
situation		
Considerations for future	Opportunities	Threats
planning		

7.6

HANDOUT 7.7 EXAMPLE CAPACITY GRIDS FOR OUTPATIENT CARE AT THE HEALTH FACILITY LEVEL AND FOR CMAM AT THE NATIONAL LEVEL

CAPACITY GRIDS FOR OUTPATIENT CARE AT THE HEALTH FACILITY LEVEL

A. Capacities for Community Outreach*

Elements to Address	Who Currently	How Currently	MOH/ Community Organisation Capacity to Do This	Gaps	Solutions**	Priority
Community assessment						
Community mobilisation						
Active case-finding						
Follow-up home visits for problem cases (non-responders, defaulters)						
Health and nutrition education in the community						
Supervision of outreach workers (e.g., community health workers [CHWs], volunteers)						
Meetings for feedback and problem-solving with outreach workers						
Feedback from the community on the service/programme						
Ongoing training for outreach workers						
Links with other sectors for community outreach (e.g., community case management, growth monitoring, health and nutrition education, food security, livelihoods, agricultural extension programmes)						

^{*} Trainer: Determine whether filling out the capacity grid is the responsibility of the district health management team or the health facility and adapt accordingly.

7.7

^{**} Suggest solutions to modify organisation, management and support; suggest ideas on how to resolve the gaps or what discussions are needed and with whom.



B. Capacities for Implementing Outpatient Care

Elements to Address	Who Currently	How Currently	MOH Capacity to Do This	Gaps	Solutions*	Priority
Screening and registration of children with severe acute malnutrition (SAM)						
Evaluation of the medical condition of child with SAM						
Appetite test						
Referral to inpatient care/hospital						
Giving medicines and ready-to-use therapeutic food (RUTF; according to protocol) to child with SAM						
Individual counselling						
Group health and nutrition education						
Beneficiary monitoring (identify cured, non-response, defaulters)						
Identify problem cases and link to outreach worker for follow-up home visit						
Discharge of beneficiaries						
Fill in tally sheets and site reports						
Supply of medicines						
Supply of RUTF						
Supply of outpatient care treatment cards, RUTF ration cards, monitoring and reporting forms						
Storage of medicines and RUTF						
Stock control for medicines and RUTF						
Ongoing training of health care providers in SAM protocols, monitoring and reporting						
Integration/links with other health and nutrition services and programmes						
Coordination/links with other community services and programmes						

^{*} Suggest solutions to modify organisation, management, protocols and support; suggest ideas on how to address gaps or what discussions are needed and with whom.



C. Capacities for Supervision and Monitoring of Outpatient Care at the Health Facility

Elements to Address	Who Currently	How Currently	MOH Capacity	Gaps	Solutions*	Priority
Support and supervision of health care providers						
Support and supervision of outreach workers						
Completion and collection of tally sheets						
Completion and analysis of monthly site reports						
Checking and collection of RUTF and medicines stock control sheets						
Compilation of stock reports						
Checks on quality of stocks and storage conditions						
Problem-solving and coordination meetings						
Review of progress toward integration objectives						

^{*} Suggest solutions to modify systems, tools and support; suggest ideas on how to address gaps or what discussions are needed and with whom.

CAPACITY GRID FOR CMAM AT THE NATIONAL LEVEL (NOTE: ADD SUPPLEMENTARY FEEDING IF APPROPRIATE.)

Key Elements of CMAM to Address	Who Currently	How Currently	MOH Capacity to Do This	Gaps	Solutions	Priority
1. ENABLING ENVIRONMENT FOR CMAM INTEG	RATION					
MOH technical leadership role for CMAM (including technical task force chaired by MOH)						
MOH coordination system for CMAM						
National health and nutrition policies and strategic plans reflecting CMAM						
National CMAM guidelines						
CMAM support unit for capacity development and strengthening policy and planning						
National database and repository for CMAM						
Funding for CMAM services and supplies (long term)						
Free treatment for children under 5 (including SAM)						
Contingency plan for CMAM in case of emergency (resources for supplies, expertise, staff, capacity development, logistic support)						
2. ACCESS TO CMAM SERVICES						
CMAM support unit for strengthening implementation of services						
Learning sites (before gradual scale-up and including plan for scaling up)						



Key Elements of CMAM to Address	Who Currently	How Currently	MOH Capacity to Do This	Gaps	Solutions	Priority
CMAM community outreach services in priority districts						
Inpatient and outpatient care sites in priority districts						
Referral system between inpatient and outpatient care						
Adequate/sufficient number of health care providers for CMAM						
CMAM integrated with routine health and nutrition services						
CMAM links with other community services						
3. ACCESS TO CMAM SUPPLIES						
CMAM support unit for strengthening access to CMAM supplies						
Procurement system for CMAM supplies						
Management system for CMAM equipment and supplies						
National production of RUTF ongoing, with capacity to cover country needs (United Nations Children's Fund [UNICEF]-certified)						
4. QUALITY OF CMAM SERVICES						
CMAM support unit for strengthening quality of services						
Adherence to national and international CMAM guidelines and standardised treatment protocols						
Support and supervision system for implementation of services (e.g., for case management, organisation of services)						
Standardised system and tools for monitoring and reporting of services						
National health management information system (HMIS) includes SAM						
Evaluation system to analyse effectiveness						
5. COMPETENCIES FOR CMAM						
CMAM support unit for strengthening capacity development						
Pre-service training of health professionals includes CMAM						
In-service training system of health professionals includes CMAM						
CMAM learning site (learning visits, internships)						
Accountability for CMAM (national job description adopted)						
Information exchange system for CMAM (sharing evidence and lessons learned)						
Informative research system						

HANDOUT 7.8 USING A LOGICAL FRAMEWORK FOR CMAM

A. STEPS FOR DEVELOPING A LOGICAL FRAMEWORK

A simplified planning chart can help planners think through the CMAM service/programme goal, objectives, indicators and assumptions, and how to measure whether the service/programme is achieving its aims. The goal, service objectives, outcomes and activities are determined based on the situation analysis.

Steps:

- 1. Defining a goal (population level)
- 2. Defining objectives
- 3. Determining outcomes
- 4. Determining activities/outputs
- 5. Identifying performance and output indicators
- 6. Determining inputs

Defining a goal for CMAM: This should be a statement about the service/programme's broad aims. The service objectives (below) defined will directly contribute to this goal.

Example of a goal: To reduce mortality and morbidity associated with severe acute malnutrition (SAM) in District X

Defining CMAM objectives: This should be a more specific statement about what the service/ programme hopes to achieve. The objectives of the CMAM service/programme must be clearly defined and measurable, and must directly contribute to achieving the stated goal. This will depend on the context. The objectives will determine what strategy and activities to plan for and what indicators to select to monitor the service/programme.

Example of an objective: To increase the proportion of children with SAM in District X who are receiving effective treatment through CMAM

Determining outcomes: The expected outcomes will relate to the service/programme's performance. The outcomes will likely encompass the components of CMAM: community outreach, inpatient care, outpatient care and possibly services/programmes to manage moderate acute malnutrition (MAM). The outcomes will focus on what each component actually achieves.

Examples of outcomes:

To conduct effective community outreach in five villages in District X

To provide effective outpatient care for severely malnourished children (6 to 59 months) without medical complications in District X

To provide effective inpatient care for severely malnourished children (0 to 59 months) with medical complications as part of routine health services for children under 5

Determining activities/outputs: The activities or outputs are what the service/programme must do to achieve the expected outcomes and objectives. Much of the service/programme planning will be determined by specific activities.



Examples of activities:

Establishing X number of sites
Training X number of health care providers in CMAM,
Recruiting and training X number of volunteers in community outreach
Sensitising X number of communities

Identifying performance and output indicators: Indicators will measure the service/programme's performance (are the objectives achieved?) and outcomes (have the planned activities successfully been completed?).

Determining inputs: Inputs are the resources that a service/programme needs to implement its planned activities/outputs. Inputs could include human resources, financial resources, equipment, monitoring/reporting tools and guidelines.

B. CMAM ACTIVITIES/OUTPUTS

See Handout 7.9 Example Logical Framework for CMAM.

Activities/outputs are identified based on the findings of the situation analysis (assessment of existing capacities and needs). Activities/outputs should help:

- 1. Strengthen the enabling environment
- 2. Develop and strengthen access to CMAM services
- 3. Ensure access to CMAM supplies
- 4. Strengthen quality of CMAM services
- 5. Develop and strengthen competencies for CMAM

C. CMAM INDICATORS

The indicators selected will depend on the objectives and activities/outputs. There are two basic types of indicators: **performance indicators** and **output indicators**.

Performance indicators measure whether a CMAM service/programme has achieved its objectives and planned outcomes. They are measured in percentages.

If the objectives or outcomes include increasing access to or coverage of CMAM services, it will be necessary to measure whether the programme is achieving them. The best way to do this is through a coverage survey. International minimum standards for therapeutic feeding programmes, established by the Sphere project for emergency settings, suggest that in emergencies the service/programme coverage in rural, urban and camp contexts should be 50, 70 and 90 percent, respectively, of the total population of children under 5 with SAM. Comparable coverage standards do not currently exist for routine, non-emergency CMAM programmes.

Note: Methods to determine coverage for CMAM have been developed (e.g., population survey with Centric Systematic Area Sampling [CSAS]) and more simple methods are being investigated. Cruder methods, such as comparing actual admissions to expected caseload (based on estimated prevalence and incidence), can be used to estimate coverage for monitoring purposes in between population surveys. Exhaustive screening in communities selected for this purpose can also provide useful information on coverage.



If the objectives or outcomes include providing effective inpatient and/or outpatient care for children with SAM, it will important to measure the proportion of children receiving CMAM inpatient and outpatient care services who recovered, died, did not respond to treatment or defaulted. Results can be compared with Sphere Minimum Standards. Note that Sphere Minimum Standards might not be applicable to non-emergency contexts. This has not yet been tested. Examples of indicators:

> Percentage discharged who recovered Sphere > 75% Percentage discharged who died Sphere < 10% Percentage discharged who defaulted Sphere < 15% Percentage discharged as non-recovered No Sphere indication

- Additional indicators will depend on the specific objectives and expected outcomes and what is useful to measure to track progress in achieving those aims. Other indicators that might be useful involve quality of services, such as the percentage of children referred by community volunteers who are admitted to outpatient care or the percentage of children requiring follow-up who receive an appropriate follow-up home visit.
- When evaluating the overall performance of CMAM services for SAM specifically, indicators for all objectives should be considered.

Output indicators measure whether a programme has successfully completed the planned activities/ outputs that are necessary to achieve the established goals and objectives. Output indicators are measured in numbers or percentages and should be specific to the activities/outputs established.

Examples of output indicators include:

Number of health facilities with established outpatient care

Number of children with SAM admitted to outpatient care

Number of children with SAM referred to inpatient care

Number or percentage of health care providers trained and active in SAM case management

Number or percentage of community health workers (CHWs) trained and active in community outreach Number or percentage of volunteers trained and active in community outreach

Barriers to access should be assessed through population surveys and regular meetings with outreach workers (e.g., CHWs, volunteers) and community stakeholders. Possible indicators include:

- Number and percentage of children under 5 screened
 - Number and percentage of children under 5 with SAM identified and referred for treatment
 - Number and percentage of children under 5 with SAM referred for treatment and admitted
- Number of meetings (include timeframe) between outreach workers and the community

7.9

HANDOUT 7.9 EXAMPLE LOGICAL FRAMEWORK FOR CMAM

EXAMPLE OF STEPS FOR DESIGNING CMAM AT THE DISTRICT LEVEL USING A LOGICAL FRAMEWORK

Note: This simplified framework focuses on outpatient care and on one outcome as an example. CMAM programmes will have multiple activities for each planned outcome.

	INDICATORS	INFORMATION SOURCE	ASSUMPTIONS
PROGRAMME GOAL: What are the broad aims of the programme?			
To reduce district-level mortality and morbidity associated with severe acute malnutrition (SAM)			
OBJECTIVE 1: What are the specific aims of the CMAM service or programme?	PERFORMANCE INDICATOR: % of children with SAM in the district receiving CMAM services_	Coverage surveys CMAM tally sheets and monthly site reports	Caseload remains at manageable levels (< 30 children/
To increase the proportion of children with SAM in the district being effectively treated through CMAM	In CMAM services: • % discharged recovered • % discharged non-recovered • % discharged died • % discharged defaulted		week) Community outreach, screening and referral systems are adequate
OUTCOME 1: What can specific CMAM components do to help achieve the service objective?	PERFORMANCE INDICATORS: In outpatient care: • % discharged recovered	 Tally sheets Monthly site reports Outpatient care	Reliable supply of ready-to-use therapeutic food
Provide effective outpatient care services to children 6-59 months in District X	% discharged died % discharged defaulted % discharged non-recovered average length of stay (LOS) average weight gain (AWG) (Note: It is also useful to report changes in these indicators.)	treatment cards	(RUTF) and essential medicines • All necessary equipment is available • Sufficient staffing

HANDOUTS & EXERCISES

Module 7: Planning CMAM Services at the District Level

OUTPUTS/ACTIVITIES: What will you do to achieve your outcomes and objectives?

- 1) Enabling environment: Provide national guidelines to all established sites
- 2) Access to services: Establish and operate X number of outpatient care sites; Establish community outreach
- 3) Access to supplies: Establish procurement system for RUTF
- 4) Quality of services: Establish supervision system
- 5) Competencies for CMAM developed/ strengthened: Train X number of staff on outpatient care at all health centres

OUTPUT INDICATORS:

- # sites with copies of national guidelines
- # functioning outpatient care sites
- # sites with access to RUTF and medicines through established procurement system
- # supervisors with supervision tools
- # and/or % of health care providers trained
- # and/or % of outreach workers trained
- # of community meetings held

- Service/programme records
- Monthly site reports
- Health management information system (HMIS)
- Ministry of Health (MOH) remains supportive of outpatient care integration
- Health facility staff is available for training

HANDOUT 7.10 CALCULATING ESTIMATED SAM CASES

EXAMPLE OF ESTIMATING THE NUMBER OF CHILDREN WITH SEVERE ACUTE MALNUTRITION (SAM) WHO WILL NEED OUTPATIENT CARE IN THE FOLLOWING 12 MONTHS

Total population in target area	300,000
Population age 6-59 months (e.g., 20%, usually is less)	60,000
Prevalence of SAM	2%
Estimated cases of SAM	1,200 (= 60,000 X 0.02)
Estimated new cases to add in 1 year (incidence over 1 year could be 2x the prevalence	2,400
Estimated number in need of treatment over 12 months	3,600 (= 1,200 + 2,400)
Expected coverage of services	70%
Expected number to be treated in quality CMAM services/programmes	2,520 (= 2,600 x 0.70)
Expected SAM without complications	80%
Expected number to be treated in outpatient care only	≈ 2,000 (= 2,520 x 0.80)
Expected number to be treated in inpatient care + outpatient care	≈ 500 (= 2,520 x 0.20)

- Prevalence data from nutrition surveys indicate the numbers of children with SAM at a given time. For planning purposes, it is important to know incidence, which is the number of new cases occurring every year. As a rough assumption, incidence is about two to three times the prevalence (i.e., new cases are added every four to six months if incidence rate is stable¹).
- Seasonal fluctuations that cause peaks in numbers should be considered in planning overall expected numbers.
- Coverage of CMAM services ideally is at least 70 percent.
- If you do not have access to local nutrition surveys, Demographic and Health Surveys (DHS) or United Nations Children's Fund (UNICEF) Multiple Indicator Cluster Survey (MICS) data will give you an idea of the national and district averages for severe wasting. However, these data do not include oedematous malnutrition (kwashiorkor) or wasting identified by low mid-upper arm circumference (MUAC). Therefore, an adjustment on total expected numbers in need of treatment can be considered.
- About 80 percent of the expected caseload can be treated in outpatient care without any inpatient care; less than 20 percent will need inpatient care for stabilisation.

¹ Incidence is prevalence/average duration of disease (years). Data from two studies suggest that average duration of severe wasting is four to seven months (0.33 to 0.6 years). Beyond this, most children either recover or die. If incidence is stable, the actual number of children to treat in a given country every year would be two to three times higher than what is suggested by a prevalence survey. (A. Briend, communication with author, October 2007.)

HANDOUT 7.11 STAFF NEEDS, ROLES AND RESPONSIBILITIES

Source: Community-based Therapeutic Care (CTC): A Field Manual

L STAFF NEEDS FOR CMAM

Community Outreach

- A community outreach coordinator
- A team of community outreach workers: community health workers (CHWs) and/or volunteers

Supplementary Feeding

- A team leader (ideally with experience in food distribution)
- Two measurers
- One or two health care providers (nurse)
- One or two general assistants
- One food distributor

Outpatient Care

Appoint in each health facility (and plan rotations if appropriate):

- A qualified health care provider (nurse or medical assistant)
- Two measurers (if weight-for-height [WFH] is used)
- One assistant (if needed due to caseload)

Inpatient Care¹

- Qualified health care providers, at least one per shift for 24-hour care (e.g., nurse, medical assistant, physician, paediatrician)
- Nutrition assistant or assistant health staff
- Support staff
- Liaison staff

An overall CMAM coordinator and a community outreach coordinator must be identified in the district to manage the various components of the services.

Training should be provided to all health care providers and outreach workers. A one-day orientation is given at the start of the service/programme followed by continuous training (e.g., refresher training, mentoring, feedback meetings).

The budget for human resources will depend on where and how the service/programme is being implemented and by whom. Local salaries and per diems should be in line with the norm in the area. If per diems are given for training and allowances provided to Ministry of Health (MOH) staff, these should be based on the MOH's scale.

The above list suggests the need for external human resources, such as in case of emergencies. Otherwise the roles and responsibilities should be allocated to the health care providers who are regular staff members of the health facility.

7.11

¹ If outpatient care is functioning well, the inpatient caseload should be low (normally five to 10 patients, depending on the catchment area and prevalence of severe acute malnutrition [SAM]). Therefore, staff roles can be combined.

2. STAFF ROLES AND RESPONSIBILITIES FOR OUTPATIENT CARE

District Health Manager or CMAM Coordinator

- Resource mobilisation and allocation (e.g., human resources, infrastructure, supplies, transportation, training)
- Planning of services
- Support and supervision
- Monitoring and evaluation (M&E)
- Training health care providers

District Community Outreach Coordinator

- Community assessment and mobilisation
- Support and supervision
- Training outreach workers

Health Care Provider (nurse, medical assistant)

- Evaluation of the medical condition (i.e., anthropometry, medical history, physical examination, appetite test)
- Admission of children to outpatient care
- Referral to inpatient care
- Management of SAM (i.e., treatment, prescription of drugs and ready-to-use therapeutic food [RUTF])
- Organisation and supervision of outpatient care initial and follow-on sessions
- Discharge of children
- Monitoring and reporting (i.e., tally sheets, monthly site reporting sheets)
- Monitoring of equipment and supplies
- Training CHWs

CHW

- Anthropometric measurements
- Group nutrition and health education at the health facility
- Community-based nutrition and health education and individual counselling
- Community screening and referral
- Follow-up home visits for problem cases
- Training volunteers

Volunteers

- Community-based nutrition and health education and individual counselling
- Community screening and referral
- Follow-up home visits for problem cases

HANDOUT 7.12 CALCULATING ESTIMATED RUTF NEEDS

ESTIMATED READY-TO-USE THERAPEUTIC FOOD (RUTF) NEEDS FOR OUTPATIENT CARE PER DISTRICT PER MONTH ARE BASED ON A RUTF DIET (PLUMPY'NUT®) OF 200 KILOCALORIES (KCAL) PER KG PER DAY ON AVERAGE

Each child in outpatient care consumes about 20 packets of RUTF a week. Total consumption in outpatient care per time period is calculated as follows:

RUTI	RUTF		
Α	Number of outpatient care beneficiaries	A	
В	Monthly consumption per child (@20 packets/child/week)	80	
С	Monthly packet consumption for outpatient care	AxB	
D	Monthly carton consumption for outpatient care	C/150	
Е	Monthly net weight (MT) (@13.8 kg/carton)	D x 13.8/1000	
F	Monthly gross weight (MT) (@14.9 kg/carton)	D x 14.9/1000	

EXAMPLE

RUTF	
Number of outpatient care beneficiaries	1,000 children
Monthly consumption per child (@20 packets/child/week)	80 packets
Monthly packet consumption for outpatient care	1,000 x 80= 80,000 packets
Monthly carton consumption for outpatient care	80,000/150=533.33 cartons
Monthly net weight (MT) (@13.8 kg/carton)	533.33 x 13.8/1000 = 7.35 MT
Monthly gross weight (MT) (@14.9 kg/carton)	533.33 x 14.9/1000 = 7.95 MT
+ add for contingencies	

HANDOUT 7.13 OVERVIEW OF RESOURCES FOR CMAM

Adapted from Community-based Therapeutic Care (CTC): A Field Manual, pages 158-160

I. STAFF

See Handout 7.11 Staff Needs, Roles and Responsibilities.

2. EQUIPMENT AND SUPPLIES

The materials required by the various components of a CMAM service/programme are described below, and detailed lists are given in the respective modules. The following provides an overview of resources needed, in addition to the normal requirements.

- Community outreach: mid-upper arm circumference (MUAC) tapes with correct colour-coding, referral slips
- **Supplementary feeding:** MUAC tapes with correct colour-coding and/or mm indication, height boards, scales, registration cards/book, fortified blended foods (FBF; plus sugar and oil for premix), mixing equipment, medicines (as per protocols), tally sheets, site reporting sheets, soap, stationery
- Outpatient care: MUAC tapes with mm indication, height boards, scales, medicines (as per protocols), ready-to-use therapeutic food (RUTF), FBF (optional), outpatient care treatment cards, RUTF ration cards, site tally sheets, site reporting sheets, soap (distributed to all beneficiaries at every visit), stationery, thermometer, other (extra soap to compensate mothers/caregivers whose child is referred but not admitted to CMAM is optional)
- **Inpatient care:** MUAC tapes with mm indication, height board, scales, medicines (as per protocols), F75, RUTF, inpatient care treatment cards, site tally sheets, site report sheets, stationery, equipment for preparing F75, cooking equipment (if cooking for mothers/caregivers)

3.TRANSPORTATION

- **Community outreach:** The community outreach coordinator needs transportation to sites and/or communities. Outreach workers (e.g., community health workers (CHWs), volunteers) are from the local or nearby community, so they can normally travel on foot. A transportation allowance is needed for training sessions held in a central location.
- **Supplementary feeding:** Supplies and medicines must be transported to each site, either biweekly or monthly depending on how secure stocks left on site can be. If mobile teams are used, they need daily transportation. Supplies and equipment also must be transported to the site.
- **Outpatient care:** RUTF and medicines must be transported to each site, either weekly or monthly depending on how secure stocks left on site can be. If mobile teams are used, they need daily transportation. Supplies and equipment also must be transported to the site.
- **Inpatient care:** Transportation might be needed for referrals between services.
- **Support, supervision and training:** Extra transportation might be needed for support and supervision if the coordinators cannot link the activity with their ongoing support and supervision duties. Transportation for trainees must be organised if training takes place off-site.



4. PHYSICAL STRUCTURES

- **Community outreach:** No new physical structures are needed because community structures are used.
- **Supplementary feeding:** Many communities have adequate accommodation in existing health facilities, community structures or shaded areas under trees. If not, temporary shelter must be provided. Local materials should be used if possible. Poles and plastic sheeting might be needed.
- **Outpatient care:** Ideally, outpatient care is provided within the health facility as a routine health service. If the caseload is high, outpatient care can be provided in a specific room at the health facility on the outpatient care day. If the caseload is very high, a simple temporary structure can be built or services can be set up under a tree, so children can be assessed out of public view while being protected from rain and sun.
- **Inpatient care:** Ideally, inpatient care is integrated into the paediatric ward or in a separate room of a health facility with 24-hour care. However, an existing facility might need to be rehabilitated or extended to accommodate inpatient care. If the caseload is high in an emergency, a temporary structure must be built to provide adequate shelter.

5. EQUIPMENT FOR OUTPATIENT CARE (PER SITE)

	Item	Amount
1	Files for outpatient care treatment cards	1 per clinic
2	Marker pens (permanent ink)	2
3	Clipboards	2
4	Stapler and box of staples	1
5	Pens	3
6	Scissors	1 pair
7	Notebook	1
8	Calculator	1
9	Small clock with second hand	1
10	Bucket with lid	2
11	Soap for hand-washing	1 bar
12	Small bowl	1
13	Small jug	1
14	Hand towels/paper towels	2
15	Water jug (with lid)	2
16	Plastic cups	10
17	Metal spoons	2
18	Teaspoons or medicine cups	6
19	Thermometer	3
20	Salter scale (25 kg) plus weighing pants	1
21	Height board	1
22	MUAC tape	5
23	Weight-for-height (WFH) table	1
24	Nail clippers	1



Mini	Minimum Stock to Keep Topped Up			
1	Outpatient care treatment cards for new admissions	100		
2	Outpatient care ration cards for new admissions	100		
3	ID bracelets (optional)	100		
4	Clear plastic envelopes (for filing treatment cards)	100		
5	Bags for carrying RUTF (if required)	100		
6	Drinking water	1 jerry can		
7	Sugar to make 10% sugar water solution	500g		
8	Soap (optional) for children admitted plus extra for children referred from the community who do not meet admission criteria	500 bars		
9	RUTF	(refer to Handout 7.12)		
10	Medicines and dressings	(see separate lists below)		

MEDICINES (per 500 children)(Note: This list should be adapted to national treatment protocols.)

Rou	Routine Medicines			
1	Amoxicillin syrup 125 mg/5 ml	500 bottles		
2	Mebendazole 100 mg	4 tins		
3	Paracheck (malaria rapid test)	200		
4	Fansidar*	1 tin		
5	Artesunate tablets*	600 tablets		
6	Vitamin A capsules	1 tin		
7	Measles vaccine (where not possible to refer to an existing expanded programme of immunisation [EPI])	100 doses		
*If a	*If artemisinin-based combination therapy blister packs available, 200 kits			

Add	itional Medicines	
8	Chloramphenicol syrup or tablets	100 bottles or 1 tin
9	Tetracycline eye ointment	50 tubes
10	Nystatin suspension	20 bottles
11	Paracetamol syrup or 100 mg tablets	2 bottles or 1 tin
12	Benzyl benzoate 200 ml	100 bottles
13	Whitfield's Ointment	50 tubes
14	Gentian violet (powder)	1 tin
15	Betadine solution	2 bottles
16	Quinine (or suitable 2nd line antimalarial)	1 tin
17	Ferrous folate (or iron sulphate and folic acid) for treatment of anaemia	1 tin
18	Cotton wool	5 rolls
19	Examination gloves (non-sterile)	1 box
20	Medicine bags	100 bags
21	Rehydration solution for malnutrition (ReSoMal)	2 packets



Notes:

- All medicines must be clearly labelled.
- Daily stocks carried should be reviewed after the first month, as requirements will vary depending on the number of admissions.
- Stocks should be kept as low as possible to facilitate storage.

OTHER SUPPLIES

Dre	Dressing Materials (where needed)								
1	Gauze 10 x 10	20 packets							
2	Small bandages	10 pieces							
3	Таре	2 rolls							
4	Zinc ointment	10 tubes							
5	Normal saline for wounds (100 ml or 200 ml)	10 pieces							
6	Dressing scissors	2 pairs							

HANDOUT 7.14 MATRIX FOR ACTION PLANNING

NATIONAL LEVEL EXAMPLE (ADAPTABLE TO DISTRICT LEVEL)

ACTIVITIES	MONTHS	1	2	3	4	5	6	7	8	9	10	11	12	RESPONSIBLE PERSON
STRENGTHEN THE ENABLING ENVIRONMENT FOR CMAM INTEGRATION														
Set up CMAM support team		х	Х											
Set up task force (TF), draft scope work plan, timeline, mailing list	of work,	х	х	х										
3. Convene TF planning meeting				х										
4. Draft CMAM strategic plan and revie	ew process			Х	х									
Develop draft national CMAM guide review process			Х	Х	Х									
 Convene national workshop for orie strategy and draft national guideline development 					х									
Review interim national CMAM guid disseminate	elines and				Х	Х								
8. Convene TF coordination meetings			Х				Х		Х		Х		Х	
Convene 2nd national workshop for of performance, sharing of lessons endorsing national guidelines														
Review final national CMAM guideli and disseminate	nes, print													
11. Establish national CMAM database repository	and					Х	х	Х	х	Х	Х	Х	Х	
12. Advocate for funding to support CN	ИАМ		х	х	x	х	x	х	x	x	х	x	х	
13. Advocate for free treatment of chil 5 with severe acute malnutrition (S.	AM)		Х	Х	Х	Х	Х	Х	Х	Х	Х	Х	Х	
Develop a plan for scaling up CMAI to priority districts	M activities										Х	Х	Х	
15. Facilitate integration of CMAM into policies and plans	health										Х	Х	Х	
Facilitate incorporation of CMAM in Health (MOH) work plan and budge											Х	Х	Х	
IMPROVE ACCESS TO CMAM SERVICES														
17. Assess capacity and needs at learn	ing sites		Х	Х										
18. Establish services at learning sites						Х	Х							
19. Assess capacity and needs at prior	ity districts													
20. Establish services at priority distric	ts													

HANDOUTS & EXERCISES

ACT	IVITIES	MONTHS	1	2	3	4	5	6	7	8	9	10	11	12	RESPONSIBLE PERSON
FACILITATE ACCESS TO CMAM SUPPLIES															
	dentify procurement system for C equipment and supplies	MAM	х	Х	х										
22.	Identify supply management syste equipment and supplies	em for CMAM	х	Х	Х										
	Facilitate and access CMAM suppli learning sites	es at			х	х									
	Facilitate and access CMAM suppli districts	es at priority													
25.	Facilitate local production of RUTF	-)													
STR	RENGTHEN QUALITY OF CMAM	SERVICES													
	Develop support and supervision stools	system and			х	Х	х								
	Develop and print tools for individ monitoring	ual case			х	х	х								
	Develop system and tools for mon reporting CMAM services	itoring and			х	х	х								
	Assess national nutrition surveillar and integrate CMAM into national information system								х	х					
	Conduct community survey and co survey	overage									Х	Х			
31.	Review effectiveness of services/	programmes													
STR	RENGTHEN COMPETENCIES FO	R CMAM													
32.	Advocate for and establish pre-se training and integration in the tea curricula of health professions						Х	Х	Х	х	Х	Х	Х	х	
33.	Conduct a planning workshop						х								
34.	Provide in-service training for sta	rtup						х	х		х		Х		
35.	Provide continued training (e.g., refresher training, internship, lear	mentoring, rning visits)								Х	х	х	х	х	
36.	Establish information sharing and fora	learning		Х	x	Х	Х	х	х	Х	X	Х	х	х	
37.	Advocate for integration of CMAM descriptions	l into job							Х	Х	Х	Х	Х	Х	
38.	Establish/facilitate information and documentation sharing systems	d					х	х	х	x	x	х	х	х	
39.	Establish documentation and info sharing systems	rmation					х	х	х	х	х	х	х	х	
40.	Advocate and facilitate for CMAM	research					Х	Х	Х	Х	Х	Х	Х	х	
41.	Scaling up: Conduct pre-service to planning workshops, in-service to priority districts														

HANDOUT 7.15 MATRIX FOR TRANSITION PLANNING OF CMAM

TRANSITION

In many locations, CMAM has been initiated by nongovernmental organisations (NGOs) or outside donors in collaboration with the Ministry of Health (MOH) or local/district health office. From the outset, a plan should be in place for the MOH to eventually assume control of the CMAM services.

Transition refers to the process leading up to hand-over, including planning and preparation for the gradual transfer of roles and responsibilities for CMAM services from the NGO to the MOH until hand-over is complete.

EXAMPLE (adapt to the specific context)

KEY ELEMENTS OF CMAM	Status - Who Does Currently	MOH Capacity to Do This	Gaps	Solutions	Timeframe
1. Enabling Environment for CMAM					
CMAM support unit for strengthening policy and planning					
Technical leadership role for CMAM					
(task force chaired by MOH)					
Coordination system for CMAM (with stakeholder involvement)					
National health and nutrition policies and strategic plans reflecting CMAM					
National CMAM guidelines					
National database and repository					
Funding for CMAM services and supplies (long term) – work plans and budgets					
Free treatment for children under 5 (including severe acute malnutrition [SAM])					
Contingency plan for CMAM in case of emergency					
2. Access to CMAM Services					
CMAM support unit for strengthening implementation of services					
Learning sites before gradual scale-up and plan for scaling up					
Inpatient and outpatient care in priority districts					
Referral system between inpatient and outpatient care					



KEY ELEMENTS OF CMAM	Status - Who Does Currently	MOH Capacity to Do This	Gaps	Solutions	Timeframe
Adequate number of qualified health care providers for CMAM					
CMAM community outreach in priority districts					
CMAM integrated with routine health and nutrition services					
CMAM links with informal health systems					
CMAM links with other community services					
3. Access to CMAM Supplies					
CMAM support unit for strengthening access to CMAM supplies					
Procurement system for CMAM supplies					
Management system for CMAM equipment and supplies					
National production of RUTF ongoing, with capacity to cover country needs					
4. Quality of CMAM Services					
CMAM support unit for strengthening quality of services					
Adherence to national guidelines and treatment protocols					
Support and supervision system for implementation of services					
Standardized system of monitoring and reporting of services					
National surveillance system for SAM in place					
Evaluation system to analyse effectiveness (services' performance and coverage)					
5. Competencies for CMAM					
CMAM support unit for strengthening capacities					
Pre-service training; integration in teaching curriculum of health professions					
In-service training system for health care providers and outreach workers					
CMAM learning site					
Accountability system for promoting positive attitudes for CMAM					
Information exchange and documentation system					
Informative research system in place, promoted and supported					

7.16

HANDOUT 7.16 GUIDANCE FOR CONTINGENCY PLANNING FOR CMAM

Below is a brief overview of a model contingency planning process for humanitarian crises. This information can be helpful to understand the process for contingency planning and response for CMAM. Each step in the process is presented along with some of the major issues associated with the step.

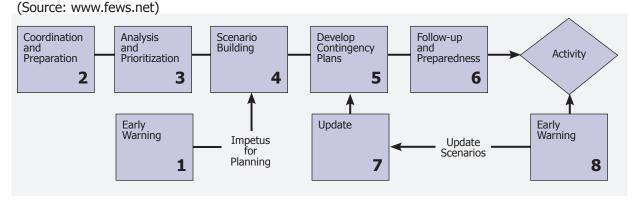
CONTINGENCIES

The nutrition situation in any given country is often uncertain. Unexpected events or circumstances, such as civil unrest or natural disasters, can rapidly increase the number of cases of severe acute malnutrition (SAM) among already vulnerable populations. It is important to plan for these contingencies so the system is prepared to handle an increased caseload.

Identify vulnerable districts. For each vulnerable district, it is important to plan for what to do in the event of a major increase in SAM levels, based on several scenarios. The contingency plan for CMAM is part of a broader contingency plan that could include:

- Identifying an emergency coordinator who is responsible for assessing emergency situations and deciding how to respond
- Planning coordination meetings and engaging participants
- Mapping CMAM capacities of the Ministry of Health (MOH) and its partners in the affected district and neighbouring districts
- Mapping health, nutrition and livelihood programmes and partners
- Having written arrangements agreed to by the national and district MOH and health facilities
- Making funding available for emergency equipment and supplies at the health facilities
- Accessing extra CMAM equipment and supplies
- Accessing extra staff with CMAM expertise
- Accessing in-service trainers and mentors

FRAMEWORK FOR FOOD CRISIS CONTINGENCY PLANNING AND RESPONSE





- **1. Early warning.** Early warning triggers the contingency planning process. When the first signs of an emerging crisis are detected, contingency planning should begin or focus on updating relevant contingency plans. For example, when the first signs of drought are detected in an area where people are food insecure, planning for a food crisis should begin.
- **2. Coordinating and preparing the contingency planning process.** An effective contingency planning process involves multiple actors, be they different offices or staff in one organization or staff from different organisations. To ensure that these actors are efficiently integrated into a productive planning process, it is necessary to organise. In essence, this involves making a plan to develop a contingency plan to determine who will do what, when and how.
- **3.a. Analysing context, hazards and risks.** Planning for potential situations that have not yet occurred requires a good understanding of the hazards facing a population and the risks they present. The first substantive step in a contingency planning process is gaining a clear understanding of these hazards and their risks. This is done by collecting and analysing reports, maps, baseline data and other sources of information on the hazards faced in a country or region. This also involves discussing the issues with relevant experts and organisations.
- **3.b. Prioritising contingencies.** Contingency planning can be an intensive process, and it is often done in a busy environment where people have limited time and resources to dedicate to the process. Therefore, planners must select a small number of contingencies and scenarios to address. Criteria for making this decision often include the potential severity of the crisis, its likelihood and the possibility that prevention measures will also guard against other potential contingencies. For example, a plan for dealing with a hurricane could help address flooding in the same area.
- **4. Building scenarios.** A scenario is a set of assumptions on what will happen as the result of the contingency (e.g., hazard, threat, situation) for which you are planning. How many people will be affected? How will they be affected? Where are they situated? How long will they be affected? Plans are developed based on these assumptions. Scenario building is perhaps the most difficult step in the process, because it involves defining what will happen in the future, and, of course, there are infinite possibilities. Experience shows that developing flexible scenarios that support the development of easily adapted plans is the best approach.
- **5. Developing contingency plan(s).** Based on the scenarios that are developed, planners make decisions about what to do to address the situation they have described. For example, if the scenario estimates that 100,000 people will be food insecure and unable to meet their food needs for six months, a food aid program for that period could be conceived. Contingency plans should go beyond the definition of response options and define what would be required to implement the operation programmatically, operationally, logistically and administratively—and ultimately how much it will cost.
- **6. Implementing follow-up and preparedness actions.** During the contingency planning process, actions that would increase preparedness or require follow-up inevitably emerge in discussions. A good contingency planning process will ensure that these steps are recorded, prioritised and implemented. The implementation of preparedness actions can be the most important part of contingency planning in terms of really improving the quality and speed of response. Without this follow-up contingency preparation, planning will be merely a paper exercise.
- **7. Updating contingency plans.** Contingency plans become outdated as events overtake the assumptions originally made. Contingency plans must be regularly updated to ensure they are relevant. This also can facilitate the continuation of the contingency planning process and the relationships developed during the process.

- **8. Early warning.** Early warning also triggers the implementation of contingency plans and preparedness actions identified during the planning process. When signs of an emerging crisis are detected, response measures—outlined in a contingency plan—should be implemented. Following the example above, when monitoring shows crop and pasture failure as the result of the drought, responses such as food aid, livestock health interventions, seeds and input support should start to be implemented according to the plan and the needs.
- **9. Activating contingency plans.** When a crisis materialises, contingency plans must be implemented. Normally, an emergency assessment should be done and used to validate or repudiate the assumptions made in the contingency plan. Based on the results of the assessment, the contingency plan should be adapted, converted into a response plan and implemented.

7.16